Portfolio Summary

Account #70006

As of June 30, 2023



PORTFOLIO CHARACTERISTICS	
Average Modified Duration	1.27
Average Coupon	2.15%
Average Purchase YTM	2.59%
Average Market YTM	4.61%
Average S&P/Moody Rating	AA+/Aa1
Average Final Maturity	1.35 yrs
Average Life	1.34 yrs

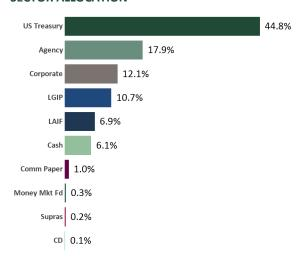
ACCOUNT SUMMARY

	Beg. Values as of 5/31/23	End Values as of 6/30/23
Market Value	535,945,791	512,191,950
Accrued Interest	1,569,007	1,902,110
Total Market Value	537,514,798	514,094,060
Income Earned Cont/WD	879,181	951,198
Par	551,497,248	530,017,472
Book Value Cost Value	545,614,538 544,439,906	523,636,479 522,212,079

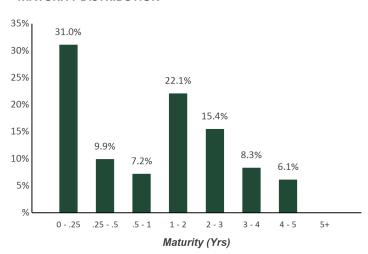
TOP ISSUERS

Government of United States	44.8%
CAMP	10.7%
Federal Farm Credit Bank	9.9%
Local Agency Investment Fund	6.9%
Custodial Checking Account	5.6%
Federal Home Loan Mortgage Corp	3.9%
Federal Home Loan Bank	2.5%
Federal National Mortgage Assoc	1.6%
Total	85.9%

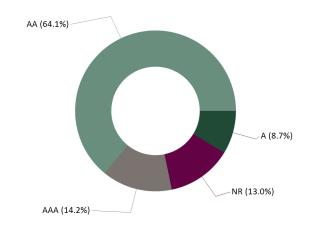
SECTOR ALLOCATION



MATURITY DISTRIBUTION



CREDIT QUALITY (S&P)



Statement of Compliance

As of June 30, 2023



County of Mendocino Consolidated

This portfolio is a consolidation of assets managed by Chandler Asset Management and assets managed internally by Client. Chandler relies on Client to provide accurate information for reporting assets and producing this compliance statement.

Category	Standard	Comment
U.S. Treasuries	No limitation; Full Faith and credit of the U.S. are pledged for the payment of principal and interest	Complies
Federal Agencies	30% max per Agency issuer; 20% max callable agency securities; Federal agencies or U.S. government-sponsored enterprise obligations, participations, or other instruments, including those issued by or fully guaranteed as to principal and interest by federal agencies or U.S. government-sponsored enterprises	Complies
Supranational Obligations	"AA" rating category or higher by two NRSROs; 30% max; 10% max per issuer; Unsubordinated obligations issued by IBRD, IFC, or IADB	Complies
Municipal Securities	"A" rating category or higher by a NRSRO; 30% max; 5% max per issuer; Include obligations of the County, the State of California, and any local agency within the State of California; Obligations of any of the other 49 states in addition to California, including bonds payable solely out of the revenues from a revenue-producing property owned, controlled, or operated by a state or by a department, board, agency, or authority of any of the other 49 states in addition to California.	Complies
Corporate Medium Term Notes	"A" rating category or better by two NRSROs; 30% max; 5% max per issuer; Issued by corporations organized and operating within U.S. or by depository institutions licensed by the U.S. or any state and operating within the U.S.	Complies
Asset-Backed Securities (ABS) and Mortgage Pass-Through Securities	"AA" rating category or better by two NRSROs; 20% max (combined Mortgage Pass-Through and Asset-Backed Securities); 5% max per issuer in Asset Backed or Commercial Mortgage security issuer. No issuer limitation on any Mortgage security where the issuer is U.S. Treasury or Federal Agency/GSE	Complies
Negotiable Certificates of Deposit (NCD)	"A" rating category or higher by two NRSROs for long-term obligations; and/or "A-1" rating category or higher by two NRSROs for short-term debt obligations; 30% max (including CDARS); 5% max per issuer	Complies
Certificate of Deposit Placement Service (CDARS)	30% max (combined Negotiable Certificates of Deposit including CDARS)	Complies
FDIC Insured Time Deposits (Non- negotiable CD/TD)	Non-Negotiable Certificates of Deposit in state or federally chartered banks, savings and loans, or credit unions; The amount per institution is limited to maximum covered under FDIC; 20% max combined FDIC & Collateralized CD/TD; 5% max per issuer	Complies
Collateralized Time Deposits (Non- negotiable CD/TD)	Non-Negotiable Certificates of Deposit in state or federally chartered banks, savings and loans, or credit unions in excess of insured amounts which are fully collateralized with securities in accordance with California law; 20% max combined FDIC & Collateralized CD/TD; 5% max per issuer	Complies
Banker's Acceptances	"A-1" rating category or higher by two NRSROs for short-term debt obligations; and "A" rating category or higher by two NRSROs for long-term debt obligations; 40% max; 5% max per issuer; 180 days max maturity	Complies
Commercial Paper	"A-1" rating category or higher by two NRSROs for short-term obligations; and "A" rating category or higher by two NRSROs for long-term obligations, if any; 40% max; 5% max per issuer; 270 days max maturity; Issuer is a corporation organized and operating in the U.S. with assets in excess of \$500 million; If the issuer is organized within the U.S. as a special purpose corporation, trust, or limited liability corporation, then the securities must have program-wide credit enhancement including, but not limited to, overcollateralization, letters of credit, or a surety bond.	Complies

Mutual Funds and Money Market Mutual Funds	Registered with SEC under Investment Company Act of 1940 and meet either of the following criteria: (i) Highest rating by two NRSROs; or (ii) Retained an investment adviser registered or exempt from SEC registration with > 5 years experience managing money market mutual funds with AUM >\$500 million; 20% max combined Money Market Mutual Funds and Mutual Funds; 20% max per Money Market Mutual Fund; 20% max in Mutual Funds: 10% max per Mutual Fund	Complies
Local Agency Investment Fund (LAIF)	Maximum permitted amount by LAIF	Complies
Local Government Investment Pool (LGIP)		Complies
Repurchase Agreements	No limitation; 1 year max maturity; 102% collateralized; Not used by investment adviser	Complies
Prohibited	Inverse floaters, range notes, mortgage derived interest-only strips; Securities with maturity longer than 5 years (unless approved by the Board of Supervisors); Zero interest accrual if held to maturity; Under a provision sunsetting January 1, 2026, securities backed by the U.S. Government that could result in zero or negative interest accrual if held to maturity are permitted; Trading securities for the sole purpose of speculating on the future direction of interest rates; Purchasing or selling securities on margin; Reverse Repurchase Agreements; Securities lending; Foreign currency denominated securities	Complies
Social and Environmental Concerns	Investments are encouraged in entities that support equality of rights regardless of sex, race, age, disability, or sexual orientation, as well as those entities that practice environmentally sound and fair labor practices. Investments are discouraged in entities that receive a significant portion of their revenues from the manufacturer of tobacco products, firearms, or weapons not used in our national defense.	Complies
Maximum Per Issuer	5% max per issuer, except for U.S. Government securities, LGIPs, Supranationals, and money market mutual funds, or unless otherwise specified in this policy	Complies
Maximum maturity	5 years maximum maturity	Complies

Holdings Report

Account #70006



CUSIP	Security Description	Par Value/Units	Purchase Date Book Yield	Cost Value Book Value	Mkt Price Mkt YTM	Market Value Accrued Int.	% of Port. Gain/Loss	Moody/S&P Fitch	Maturity Duration
AGENCY									
3135G05G4	FNMA Note 0.25% Due 7/10/2023	3,475,000.00	07/08/2020 0.32%	3,467,528.75 3,474,938.59	99.91 3.51%	3,471,855.13 4,126.56	0.68% (3,083.46)	Aaa / AA+ AAA	0.03 0.03
3133EKZK5	FFCB Note 1.6% Due 8/14/2023	3,000,000.00	08/09/2019 1.63%	2,996,040.00 2,999,880.74	99.55 5.30%	2,986,407.00 18,266.67	0.58% (13,473.74)	Aaa / AA+ AAA	0.12 0.12
3133EL3V4	FFCB Note 0.2% Due 8/14/2023	4,000,000.00	08/12/2020 0.27%	3,991,640.00 3,999,664.07	99.42 4.98%	3,976,744.00 3,044.44	0.77% (22,920.07)	Aaa / AA+ AAA	0.12 0.12
3137EAEV7	FHLMC Note 0.25% Due 8/24/2023	4,825,000.00	Various 0.29%	4,818,968.50 4,824,702.05	99.30 4.95%	4,791,229.83 4,255.38	0.93% (33,472.22)	Aaa / AA+ AAA	0.15 0.15
3133EL6J8	FFCB Note 0.22% Due 9/8/2023	4,000,000.00	09/14/2020 0.26%	3,995,648.00 3,999,724.00	99.08 5.16%	3,963,044.00 2,762.22	0.77% (36,680.00)	Aaa / AA+ AAA	0.19 0.19
3137EAEW5	FHLMC Note 0.25% Due 9/8/2023	4,045,000.00	Various 0.25%	4,045,461.15 4,045,030.64	99.09 5.10%	4,008,271.40 3,174.20	0.78% (36,759.24)	Aaa / AA+ AAA	0.19 0.19
3133EMBS0	FFCB Note 0.2% Due 10/2/2023	4,000,000.00	09/28/2020 0.24%	3,995,240.00 3,999,595.73	98.69 5.39%	3,947,632.00 1,977.78	0.77% (51,963.73)	Aaa / AA+ AAA	0.26 0.25
3137EAEY1	FHLMC Note 0.125% Due 10/16/2023	3,900,000.00	10/14/2020 0.25%	3,885,453.00 3,898,578.51	98.46 5.43%	3,840,045.30 1,015.63	0.75% (58,533.21)	Aaa / AA+ AAA	0.30 0.29
3137EAEZ8	FHLMC Note 0.25% Due 11/6/2023	4,385,000.00	11/03/2020 0.28%	4,381,053.50 4,384,539.09	98.27 5.28%	4,309,165.81 1,674.83	0.84% (75,373.28)	Aaa / AA+ AAA	0.35 0.34
3133EMHR6	FFCB Note 0.25% Due 11/27/2023	5,000,000.00	12/16/2020 0.21%	5,005,900.00 5,000,817.77	97.90 5.51%	4,894,995.00 1,180.56	0.95% (105,822.77)	Aaa / AA+ AAA	0.41 0.40
3135G06H1	FNMA Note 0.25% Due 11/27/2023	5,000,000.00	12/16/2020 0.22%	5,004,400.00 5,000,609.86	97.95 5.37%	4,897,720.00 1,180.56	0.95% (102,889.86)	Aaa / AA+ AAA	0.41 0.40
3137EAFA2	FHLMC Note 0.25% Due 12/4/2023	2,900,000.00	12/02/2020 0.28%	2,897,129.00 2,899,590.98	97.84 5.41%	2,837,368.70 543.75	0.55% (62,222.28)	Aaa / AA+ AAA	0.43 0.42
3133EMRZ7	FFCB Note 0.25% Due 2/26/2024	1,845,000.00	02/22/2021 0.26%	1,844,335.80 1,844,854.42	96.71 5.43%	1,784,227.55 1,601.56	0.35% (60,626.87)	Aaa / AA+ AAA	0.66 0.64
3133XVDG3	FHLB Note 4.375% Due 9/13/2024	3,500,000.00	09/26/2022 4.48%	3,493,210.00 3,495,833.19	98.77 5.44%	3,456,876.50 45,937.50	0.68% (38,956.69)	Aaa / AA+ NR	1.21 1.14
3130AQF40	FHLB Note 1% Due 12/20/2024	2,000,000.00	12/21/2021 1.03%	1,998,240.00 1,999,134.48	94.00 5.29%	1,880,066.00 611.11	0.37% (119,068.48)	Aaa / AA+ AAA	1.48 1.43
3133ENKS8	FFCB Note 1.125% Due 1/6/2025	5,000,000.00	Various 1.22%	4,986,371.00 4,993,066.83	94.13 5.20%	4,706,505.00 27,343.75	0.92% (286,561.83)	Aaa / AA+ AAA	1.52 1.46

Holdings Report

Account #70006



CUSIP	Security Description	Par Value/Units	Purchase Date Book Yield	Cost Value Book Value	Mkt Price Mkt YTM	Market Value Accrued Int.	% of Port. Gain/Loss	Moody/S&P Fitch	Maturity Duration
AGENCY									
3130AUZC1	FHLB Note 4.625% Due 3/14/2025	7,500,000.00	04/19/2023 4.45%	7,522,425.00 7,520,098.49	99.14 5.15%	7,435,815.00 129,114.58	1.47% (84,283.49)	Aaa / AA+ NR	1.71 1.59
3133ENWH9	FFCB Note 2.9% Due 5/9/2025	5,000,000.00	05/03/2022 2.97%	4,990,250.00 4,993,968.52	96.31 5.00%	4,815,670.00 20,944.44	0.94% (178,298.52)	Aaa / AA+ AAA	1.86 1.77
3133EPMB8	FFCB Note 4.125% Due 12/8/2025	5,000,000.00	06/06/2023 4.40%	4,967,750.00 4,968,561.54	98.51 4.78%	4,925,275.00 13,177.08	0.96% (43,286.54)	Aaa / AA+ NR	2.44 2.28
3133EPJX4	FFCB Note 3.625% Due 2/17/2026	5,000,000.00	05/15/2023 3.89%	4,966,250.00 4,967,758.19	97.33 4.72%	4,866,295.00 22,152.78	0.95% (101,463.19)	Aaa / AA+ NR	2.64 2.46
3133EPHH1	FFCB Note 4% Due 4/28/2026	5,000,000.00	05/01/2023 4.03%	4,995,850.00 4,996,078.02	98.34 4.63%	4,916,895.00 35,000.00	0.96% (79,183.02)	Aaa / AA+ AAA	2.83 2.62
3133EPNG6	FFCB Note 4.375% Due 6/23/2026	5,000,000.00	06/22/2023 4.42%	4,994,050.00 4,994,077.22	99.67 4.49%	4,983,405.00 4,861.11	0.97% (10,672.22)	Aaa / AA+ NR	2.98 2.76
Total Agency		93,375,000.00	1.85%	93,243,193.70 93,301,102.93	5.05%	91,695,508.22 343,946.49	17.90% (1,605,594.71)	Aaa / AA+ AAA	1.12 1.06
CASH									
90CHECK\$1	Checking Deposit Bank Account	28,837,984.14	Various 0.00%	28,837,984.14 28,837,984.14	1.00 0.00%	28,837,984.14 0.00	5.61% 0.00	NR / NR NR	0.00 0.00
90CASH\$00	Cash Custodial Cash Account	2,320,195.85	Various 0.00%	2,320,195.85 2,320,195.85	1.00 0.00%	2,320,195.85 0.00	0.45% 0.00	NR / NR NR	0.00 0.00
Total Cash		31,158,179.99	N/A	31,158,179.99 31,158,179.99	0.00%	31,158,179.99 0.00	6.06% 0.00	NR / NR NR	0.00 0.00
CD									
90MEND\$16	Savings Bank of Mendocino Coun CD 4% Due 3/3/2024	250,000.00	03/03/2023 4.00%	250,000.00 250,000.00	100.00 4.00%	250,000.00 3,333.33	0.05% 0.00	NR / NR NR	0.68 0.66
99MEND\$16	Community First Credit Union CD 4.25% Due 3/30/2024	250,000.00	03/30/2023 4.25%	250,000.00 250,000.00	100.00 4.25%	250,000.00 2,744.79	0.05% 0.00	NR / NR NR	0.75 0.74
Total CD		500,000.00	4.13%	500,000.00 500,000.00	4.12%	500,000.00 6,078.12	0.10%	NR / NR NR	0.71 0.70

Holdings Report

Account #70006



CUSIP	Security Description	Par Value/Units	Purchase Date Book Yield	Cost Value Book Value	Mkt Price Mkt YTM	Market Value Accrued Int.	% of Port. Gain/Loss	Moody/S&P Fitch	Maturity Duration
COMMERCIAL	PAPER								
62479MX57	MUFG Bank Ltd/NY Discount CP 5.29% Due 10/5/2023	5,000,000.00	05/10/2023 5.48%	4,891,995.83 4,929,466.66	98.59 5.48%	4,929,466.66 0.00	0.96% 0.00	P-1 / A-1 NR	0.27 0.26
Total Commer	cial Paper	5,000,000.00	5.48%	4,891,995.83 4,929,466.66	5.48%	4,929,466.66 0.00	0.96% 0.00	Aaa / AA NR	0.27 0.26
CORPORATE									
24422EVN6	John Deere Capital Corp Note 0.45% Due 1/17/2024	1,960,000.00	03/01/2021 0.47%	1,958,608.40 1,959,734.68	97.30 5.54%	1,906,985.92 4,018.00	0.37% (52,748.76)	A2 / A A+	0.55 0.53
69371RR24	Paccar Financial Corp Note 0.35% Due 2/2/2024	540,000.00	01/28/2021 0.39%	539,373.60 539,876.44	97.01 5.58%	523,861.02 782.25	0.10% (16,015.42)	A1 / A+ NR	0.59 0.57
89114QCQ9	Toronto Dominion Bank Note 0.55% Due 3/4/2024	2,000,000.00	04/20/2021 0.58%	1,998,520.00 1,999,650.85	96.69 5.60%	1,933,734.00 3,575.00	0.38% (65,916.85)	A1 / A AA-	0.68 0.66
808513BN4	Charles Schwab Corp Callable Note Cont 2/18/2024 0.75% Due 3/18/2024	2,300,000.00	Various 0.71%	2,302,710.00 2,300,579.22	96.47 5.84%	2,218,922.70 4,935.41	0.43% (81,656.52)	A2 / A- A	0.72 0.69
023135BW5	Amazon.com Inc Note 0.45% Due 5/12/2024	2,500,000.00	12/01/2021 0.93%	2,470,800.00 2,489,644.00	95.87 5.39%	2,396,822.50 1,531.25	0.47% (92,821.50)	A1 / AA AA-	0.87 0.84
14913R2L0	Caterpillar Financial Service Note 0.45% Due 5/17/2024	3,430,000.00	Various 2.48%	3,289,043.07 3,370,763.50	95.72 5.49%	3,283,196.00 1,886.50	0.64% (87,567.50)	A2 / A A+	0.88 0.86
24422EVQ9	John Deere Capital Corp Note 0.45% Due 6/7/2024	1,860,000.00	06/07/2021 0.49%	1,857,675.00 1,859,272.51	95.45 5.50%	1,775,390.46 558.00	0.35% (83,882.05)	A2 / A A+	0.94 0.91
79466LAG9	Salesforce.com Inc Callable Note Cont 7/15/2022 0.625% Due 7/15/2024	1,735,000.00	12/07/2021 1.04%	1,716,713.10 1,727,677.53	95.19 5.44%	1,651,543.03 5,000.17	0.32% (76,134.50)	A2 / A+ NR	1.04 1.01
59217GEP0	Metlife Note 0.7% Due 9/27/2024	2,000,000.00	12/01/2021 1.20%	1,972,600.00 1,987,910.98	93.59 6.14%	1,871,884.00 3,655.56	0.36% (116,026.98)	Aa3 / AA- AA-	1.25 1.20
74153WCQ0	Pricoa Global Funding Note 1.15% Due 12/6/2024	1,530,000.00	12/01/2021 1.19%	1,528,424.10 1,529,245.18	93.57 5.89%	1,431,669.96 1,221.88	0.28% (97,575.22)	Aa3 / AA- AA-	1.44 1.38
89236TJT3	Toyota Motor Credit Corp Note 1.45% Due 1/13/2025	1,885,000.00	01/10/2022 1.50%	1,882,474.10 1,883,704.78	94.32 5.35%	1,777,973.47 12,755.17	0.35% (105,731.31)	A1 / A+ A+	1.54 1.47

Holdings Report

Account #70006



CUSIP	Security Description	Par Value/Units	Purchase Date Book Yield	Cost Value Book Value	Mkt Price Mkt YTM	Market Value Accrued Int.	% of Port. Gain/Loss	Moody/S&P Fitch	Maturity Duration
CORPORATE									
64952WEK5	New York Life Global Note 1.45% Due 1/14/2025	3,265,000.00	01/11/2022 1.49%	3,261,473.80 3,263,188.64	93.96 5.60%	3,067,856.04 21,961.66	0.60% (195,332.60)	Aaa / AA+ AAA	1.55 1.48
78016EYM3	Royal Bank of Canada Note 1.6% Due 1/21/2025	3,000,000.00	01/12/2022 1.60%	3,000,000.00 3,000,000.00	94.00 5.67%	2,820,111.00 21,333.33	0.55% (179,889.00)	A1 / A AA-	1.56 1.49
69371RQ66	Paccar Financial Corp Note 1.8% Due 2/6/2025	2,000,000.00	04/18/2022 2.99%	1,936,520.00 1,963,637.07	94.34 5.55%	1,886,702.00 14,500.00	0.37% (76,935.07)	A1 / A+ NR	1.61 1.53
46647PBY1	JP Morgan Chase & Co Callable Note Cont 2/16/2024 0.563% Due 2/16/2025	2,575,000.00	Various 1.13%	2,568,630.00 2,572,280.43	96.52 5.88%	2,485,395.15 5,436.47	0.48% (86,885.28)	A1 / A- AA-	1.64 1.55
59217GEW5	Metlife Note 2.8% Due 3/21/2025	960,000.00	03/14/2022 2.83%	959,145.60 959,509.66	95.06 5.85%	912,606.72 7,466.67	0.18% (46,902.94)	Aa3 / AA- AA-	1.73 1.63
023135CE4	Amazon.com Inc Note 3% Due 4/13/2025	2,000,000.00	04/18/2022 2.93%	2,003,780.00 2,002,263.14	96.47 5.09%	1,929,396.00 13,000.00	0.38% (72,867.14)	A1 / AA AA-	1.79 1.70
87612EBL9	Target Corp Callable Note Cont 4/15/25 2.25% Due 4/15/2025	1,000,000.00	02/22/2022 2.10%	1,004,390.00 1,002,452.89	95.24 5.06%	952,351.00 4,750.00	0.19% (50,101.89)	A2 / A A	1.79 1.71
06406RBC0	Bank of NY Mellon Corp Callable Note Cont 3/25/2025 3.35% Due 4/25/2025	2,740,000.00	04/19/2022 3.35%	2,739,616.40 2,739,767.39	96.16 5.60%	2,634,690.84 16,828.17	0.52% (105,076.55)	A1 / A AA-	1.82 1.72
037833DT4	Apple Inc Callable Note Cont 4/11/2025 1.125% Due 5/11/2025	2,000,000.00	04/26/2022 2.95%	1,894,800.00 1,935,495.04	93.17 5.01%	1,863,376.00 3,125.00	0.36% (72,119.04)	Aaa / AA+ NR	1.87 1.80
89115A2A9	Toronto-Dominion Bank Note 3.766% Due 6/6/2025	2,000,000.00	06/02/2022 3.70%	2,003,660.00 2,002,361.94	96.95 5.45%	1,939,042.00 5,230.56	0.38% (63,319.94)	A1 / A NR	1.94 1.83
06406RBF3	Bank of NY Mellon Corp Callable Note Cont 6/13/2024 3.43% Due 6/13/2025	1,095,000.00	06/08/2022 3.43%	1,095,000.00 1,095,000.00	97.52 5.94%	1,067,886.71 1,877.93	0.21% (27,113.29)	A1 / A AA-	1.96 1.84
46647PDE3	JP Morgan Chase & Co Callable Note Cont 6/14/2025 3.845% Due 6/14/2025	1,500,000.00	06/08/2022 3.83%	1,500,480.00 1,500,229.17	97.80 6.15%	1,466,985.00 2,723.54	0.29% (33,244.17)	A1 / A- AA-	1.96 1.86
931142EW9	Wal-Mart Stores Note 3.9% Due 9/9/2025	2,000,000.00	09/09/2022 3.86%	2,002,460.00 2,001,804.45	98.00 4.87%	1,960,086.00 24,266.67	0.39% (41,718.45)	Aa2 / AA AA	2.20 2.05
437076CR1	Home Depot Callable Note Cont 8/15/2025 4% Due 9/15/2025	2,875,000.00	Various 4.08%	2,868,840.40 2,870,447.99	98.06 4.94%	2,819,095.63 33,861.11	0.55% (51,352.36)	A2 / A A	2.21 2.06

Holdings Report

Account #70006



CORPORATE 857477BR3			Book Yield	Book Value	Mkt YTM	Accrued Int.	Gain/Loss	Fitch	Maturity Duration
857477BR3									
	State Street Bank Callable Note Cont 2/6/2025 1.746% Due 2/6/2026	2,900,000.00	Various 3.47%	2,815,820.00 2,841,989.00	93.69 5.93%	2,717,097.00 20,394.25	0.53% (124,892.00)	A1 / A AA-	2.61 1.53
57629W6F2	Mass Mutual Global funding Note 4.5% Due 4/10/2026	2,000,000.00	04/04/2023 4.52%	1,998,620.00 1,998,720.91	97.75 5.38%	1,955,086.00 19,750.00	0.38% (43,634.91)	Aa3 / AA+ AA+	2.78 2.55
69371RR32	Paccar Financial Corp Note 1.1% Due 5/11/2026	2,732,000.00	05/22/2023 4.49%	2,477,350.28 2,486,285.36	89.92 4.92%	2,456,652.65 4,173.89	0.48% (29,632.71)	A1 / A+ NR	2.87 2.75
89236TJK2	Toyota Motor Credit Corp Note 1.125% Due 6/18/2026	2,000,000.00	04/24/2023 4.38%	1,810,720.00 1,821,592.48	89.41 5.01%	1,788,242.00 812.50	0.35% (33,350.48)	A1 / A+ A+	2.97 2.85
06051GLE7	Bank of America Corp Callable Note 2X 1/20/2026 5.08% Due 1/20/2027	600,000.00	01/17/2023 5.08%	600,000.00 600,000.00	98.47 5.73%	590,794.80 13,631.33	0.12% (9,205.20)	A1 / A- AA-	3.56 2.31
665859AW4	Northern Trust Company Callable Note Cont 4/10/2027 4% Due 5/10/2027	4,000,000.00	11/28/2022 4.49%	3,921,560.00 3,931,860.69	96.34 5.05%	3,853,492.00 22,666.67	0.75% (78,368.69)	A2 / A+ A+	3.86 3.50
Total Corporate	e	64,982,000.00	2.54%	63,979,807.85 64,236,945.92	5.47%	61,938,927.60 297,708.94	12.11% (2,298,018.32)	A1 / A+ AA-	1.81 1.66
LAIF									
90LAIF\$00	Local Agency Investment Fund State Pool	35,000,000.00	Various 3.26%	35,000,000.00 35,000,000.00	1.00 3.26%	35,000,000.00 405,334.99	6.89% 0.00	NR / NR NR	0.00
Total LAIF		35,000,000.00	3.26%	35,000,000.00 35,000,000.00	3.26%	35,000,000.00 405,334.99	6.89% 0.00	NR / NR NR	0.00 0.00
LOCAL GOV IN	/ESTMENT POOL								
90CAMP\$00	California Asset Mgmt Program CAMP	55,000,000.00	Various 5.20%	55,000,000.00 55,000,000.00	1.00 5.20%	55,000,000.00 0.00	10.70% 0.00	NR / AAA NR	0.00
Total Local Gov	Investment Pool	55,000,000.00	5.20%	55,000,000.00 55,000,000.00	5.20%	55,000,000.00 0.00	10.70% 0.00	NR / AAA NR	0.00 0.00
MONEY MARKE	FT FLIND								
261908107	Dreyfus Trsy/Agcy Cash Management 521	34,744.45	05/09/2023 5.00%	34,744.45 34,744.45	1.00 5.00%	34,744.45 0.00	0.01% 0.00	Aaa / AAA NR	0.00

Holdings Report

Account #70006



CUSIP	Security Description	Par Value/Units	Purchase Date Book Yield	Cost Value Book Value	Mkt Price Mkt YTM	Market Value Accrued Int.	% of Port. Gain/Loss	Moody/S&P Fitch	Maturity Duration
MONEY MAR	KET FUND								
261908107	Dreyfus Trsy/Agcy Cash Management 521	1,477,547.35	Various 5.00%	1,477,547.35 1,477,547.35	1.00 5.00%	1,477,547.35 0.00	0.29% 0.00	Aaa / AAA NR	0.00 0.00
Total Money	Market Fund	1,512,291.80	5.00%	1,512,291.80 1,512,291.80	5.00%	1,512,291.80 0.00	0.29% 0.00	Aaa / AAA NR	0.00 0.00
SUPRANATIO	NAL								
459058JM6	Intl. Bank Recon & Development Note 0.25% Due 11/24/2023	1,090,000.00	11/17/2020 0.32%	1,087,656.50 1,089,687.53	98.02 5.31%	1,068,375.49 280.07	0.21% (21,312.04)	Aaa / AAA AAA	0.40 0.39
Total Suprana	itional	1,090,000.00	0.32%	1,087,656.50 1,089,687.53	5.31%	1,068,375.49 280.07	0.21% (21,312.04)	Aaa / AAA AAA	0.40 0.39
US TREASURY									
912828S92	US Treasury Note 1.25% Due 7/31/2023	3,000,000.00	11/27/2019 1.62%	2,960,507.81 2,999,115.85	99.69 4.82%	2,990,799.00 15,642.27	0.58% (8,316.85)	Aaa / AA+ AAA	0.08 0.09
912797GJ0	US Treasury Bill 5% Due 8/29/2023	5,350,000.00	05/10/2023 5.15%	5,268,263.89 5,306,159.72	99.18 5.15%	5,306,159.72 0.00	1.03% 0.00	P-1 / A-1+ F-1+	0.16 0.16
912797GR2	US Treasury Bill 4.95% Due 9/5/2023	5,000,000.00	05/10/2023 5.10%	4,919,562.50 4,954,625.00	99.09 5.10%	4,954,625.00 0.00	0.96% 0.00	P-1 / A-1+ F-1+	0.18 0.18
912828T26	US Treasury Note 1.375% Due 9/30/2023	3,000,000.00	12/19/2019 1.71%	2,963,554.69 2,997,596.72	99.05 5.18%	2,971,530.00 10,368.85	0.58% (26,066.72)	Aaa / AA+ AAA	0.25 0.25
912797FC6	US Treasury Bill 4.91% Due 10/26/2023	5,000,000.00	05/10/2023 5.09%	4,885,433.33 4,920,212.50	98.40 5.09%	4,920,212.50 0.00	0.96% 0.00	P-1 / A-1+ F-1+	0.32 0.32
912828T91	US Treasury Note 1.625% Due 10/31/2023	3,500,000.00	Various 0.87%	3,589,628.91 3,508,795.64	98.82 5.20%	3,458,710.50 9,582.20	0.67% (50,085.14)	Aaa / AA+ AAA	0.34 0.33
91282CAW1	US Treasury Note 0.25% Due 11/15/2023	5,000,000.00	04/26/2021 0.25%	4,999,414.06 4,999,913.87	98.16 5.25%	4,908,010.00 1,596.47	0.96% (91,903.87)	Aaa / AA+ AAA	0.38 0.37
91282CBA8	US Treasury Note 0.125% Due 12/15/2023	4,000,000.00	12/17/2020 0.19%	3,992,343.75 3,998,829.13	97.73 5.20%	3,909,064.00 218.58	0.76% (89,765.13)	Aaa / AA+ AAA	0.46 0.45

Holdings Report

Account #70006



CUSIP	Security Description	Par Value/Units	Purchase Date Book Yield	Cost Value Book Value	Mkt Price Mkt YTM	Market Value Accrued Int.	% of Port. Gain/Loss	Moody/S&P Fitch	Maturity Duration
US TREASURY									
91282CBE0	US Treasury Note 0.125% Due 1/15/2024	4,000,000.00	01/12/2021 0.24%	3,985,781.25 3,997,428.94	97.27 5.31%	3,890,624.00 2,306.63	0.76% (106,804.94)	Aaa / AA+ AAA	0.55 0.53
91282CBM2	US Treasury Note 0.125% Due 2/15/2024	4,000,000.00	Various 0.26%	3,984,375.01 3,996,696.74	96.80 5.38%	3,872,032.00 1,878.46	0.75% (124,664.74)	Aaa / AA+ AAA	0.63 0.61
91282CBR1	US Treasury Note 0.25% Due 3/15/2024	4,000,000.00	03/24/2021 0.30%	3,994,062.50 3,998,589.43	96.47 5.39%	3,858,752.00 2,934.78	0.75% (139,837.43)	Aaa / AA+ AAA	0.71 0.69
91282CBV2	US Treasury Note 0.375% Due 4/15/2024	5,000,000.00	04/14/2021 0.36%	5,001,757.81 5,000,463.51	96.14 5.42%	4,806,835.00 3,944.67	0.94% (193,628.51)	Aaa / AA+ AAA	0.79 0.77
91282CCC3	US Treasury Note 0.25% Due 5/15/2024	1,750,000.00	05/27/2021 0.31%	1,747,128.91 1,749,154.31	95.62 5.44%	1,673,369.25 558.76	0.33% (75,785.06)	Aaa / AA+ AAA	0.88 0.85
91282CCG4	US Treasury Note 0.25% Due 6/15/2024	2,500,000.00	06/10/2021 0.33%	2,494,238.28 2,498,160.03	95.21 5.44%	2,380,370.00 273.22	0.46% (117,790.03)	Aaa / AA+ AAA	0.96 0.93
91282CCL3	US Treasury Note 0.375% Due 7/15/2024	4,000,000.00	08/05/2021 0.37%	4,001,093.75 4,000,386.99	94.97 5.40%	3,798,908.00 6,919.89	0.74% (201,478.99)	Aaa / AA+ AAA	1.04 1.01
91282CCT6	US Treasury Note 0.375% Due 8/15/2024	4,000,000.00	09/24/2021 0.52%	3,983,750.00 3,993,657.41	94.61 5.37%	3,784,376.00 5,635.36	0.74% (209,281.41)	Aaa / AA+ AAA	1.13 1.09
912828YE4	US Treasury Note 1.25% Due 8/31/2024	6,000,000.00	04/28/2022 2.73%	5,800,078.13 5,900,155.98	95.38 5.38%	5,722,734.00 25,067.93	1.12% (177,421.98)	Aaa / AA+ AAA	1.17 1.13
91282CCX7	US Treasury Note 0.375% Due 9/15/2024	3,300,000.00	09/24/2021 0.54%	3,283,886.72 3,293,429.82	94.25 5.34%	3,110,378.70 3,631.79	0.61% (183,051.12)	Aaa / AA+ AAA	1.21 1.17
91282CDB4	US Treasury Note 0.625% Due 10/15/2024	6,500,000.00	Various 0.75%	6,478,105.47 6,489,878.44	94.21 5.32%	6,123,962.00 8,546.79	1.19% (365,916.44)	Aaa / AA+ AAA	1.30 1.25
912828YM6	US Treasury Note 1.5% Due 10/31/2024	6,000,000.00	04/27/2022 2.67%	5,830,781.25 5,909,946.84	95.15 5.31%	5,708,904.00 15,163.04	1.11% (201,042.84)	Aaa / AA+ AAA	1.34 1.29
91282CDH1	US Treasury Note 0.75% Due 11/15/2024	6,500,000.00	Various 0.95%	6,462,460.94 6,482,225.91	94.05 5.29%	6,113,555.50 6,226.22	1.19% (368,670.41)	Aaa / AA+ AAA	1.38 1.33
91282CDN8	US Treasury Note 1% Due 12/15/2024	5,000,000.00	01/04/2022 1.02%	4,996,484.38 4,998,256.91	94.11 5.24%	4,705,665.00 2,185.79	0.92% (292,591.91)	Aaa / AA+ AAA	1.46 1.41
912828Z52	US Treasury Note 1.375% Due 1/31/2025	5,000,000.00	01/05/2022 1.11%	5,040,039.06 5,020,716.02	94.31 5.16%	4,715,430.00 28,677.49	0.92% (305,286.02)	Aaa / AA+ AAA	1.59 1.52
912828ZC7	US Treasury Note 1.125% Due 2/28/2025	5,000,000.00	01/07/2022 1.21%	4,987,304.69 4,993,258.73	93.73 5.09%	4,686,525.00 18,800.95	0.92% (306,733.73)	Aaa / AA+ AAA	1.67 1.61

Holdings Report

Account #70006



CUSIP	Security Description	Par Value/Units	Purchase Date Book Yield	Cost Value Book Value	Mkt Price Mkt YTM	Market Value Accrued Int.	% of Port. Gain/Loss	Moody/S&P Fitch	Maturity Duration
US TREASURY									
912828ZF0	US Treasury Note 0.5% Due 3/31/2025	5,000,000.00	04/05/2021 0.67%	4,966,601.56 4,985,332.23	92.50 5.03%	4,625,000.00 6,284.15	0.90% (360,332.23)	Aaa / AA+ AAA	1.75 1.70
912828ZL7	US Treasury Note 0.375% Due 4/30/2025	4,000,000.00	01/13/2021 0.39%	3,996,875.00 3,998,665.84	92.01 4.99%	3,680,312.00 2,527.17	0.72% (318,353.84)	Aaa / AA+ AAA	1.84 1.78
912828ZT0	US Treasury Note 4,500,000. 0.25% Due 5/31/2025		07/16/2021 0.61%	4,437,597.66 4,469,042.07	91.51 4.94%	4,118,026.50 952.87	0.80% (351,015.57)	Aaa / AA+ AAA	1.92 1.87
912828ZW3	US Treasury Note 0.25% Due 6/30/2025	6,000,000.00	Various 1.74%	5,713,945.32 5,827,211.04	91.33 4.85%	5,479,686.00 40.76	1.07% (347,525.04)	Aaa / AA+ AAA	2.00 1.95
91282CAB7	US Treasury Note 0.25% Due 7/31/2025	4,250,000.00	10/06/2021 0.75%	4,169,482.42 4,206,013.01	91.00 4.84%	3,867,334.25 4,431.98	0.75% (338,678.76)	Aaa / AA+ AAA	2.09 2.03
912828K74	US Treasury Note 2% Due 8/15/2025	5,000,000.00	04/08/2022 2.79%	4,875,195.31 4,920,745.96	94.34 4.83%	4,716,990.00 37,569.06	0.92% (203,755.96)	Aaa / AA+ AAA	2.13 2.03
91282CAJ0	US Treasury Note 0.25% Due 8/31/2025	4,750,000.00	03/22/2022 2.42%	4,411,933.59 4,536,993.96	90.73 4.80%	4,309,513.50 3,969.09	0.84% (227,480.46)	Aaa / AA+ AAA	2.17 2.11
9128285C0	US Treasury Note 3% Due 9/30/2025	6,000,000.00	04/21/2022 2.96%	6,008,437.50 6,005,517.60	96.25 4.78%	5,774,766.00 45,245.90	1.13% (230,751.60)	Aaa / AA+ AAA	2.25 2.13
9128285J5	US Treasury Note 3% Due 10/31/2025	6,000,000.00	06/09/2022 3.05%	5,990,859.38 5,993,707.06	96.18 4.75%	5,770,782.00 30,326.09	1.13% (222,925.06)	Aaa / AA+ AAA	2.34 2.21
912828M56	US Treasury Note 2.25% Due 11/15/2025	3,000,000.00	06/13/2022 3.44%	2,885,507.81 2,920,496.62	94.48 4.74%	2,834,298.00 8,620.92	0.55% (86,198.62)	Aaa / AA+ AAA	2.38 2.26
9128286A3	US Treasury Note 2.625% Due 1/31/2026	7,500,000.00	04/19/2023 4.01%	7,228,710.94 7,247,917.25	95.17 4.63%	7,137,600.00 82,121.89	1.40% (110,317.25)	Aaa / AA+ AAA	2.59 2.43
9128286L9	US Treasury Note 2.25% Due 3/31/2026	6,000,000.00	09/08/2022 3.50%	5,750,156.25 5,806,895.21	94.10 4.56%	5,645,862.00 33,934.43	1.10% (161,033.21)	Aaa / AA+ AAA	2.75 2.61
912828Y95	US Treasury Note 1.875% Due 7/31/2026	7,500,000.00	04/27/2023 3.75%	7,071,679.69 7,094,715.40	92.59 4.47%	6,943,942.50 58,658.49	1.36% (150,772.90)	Aaa / AA+ AAA	3.09 2.92
912828YD6	US Treasury Note 1.375% Due 8/31/2026	7,500,000.00	04/21/2023 3.85%	6,922,265.63 6,954,335.78	90.99 4.45%	6,824,415.00 34,468.41	1.33% (129,920.78)	Aaa / AA+ AAA	3.17 3.03
912828YG9	US Treasury Note 1.625% Due 9/30/2026	7,500,000.00	04/27/2023 3.76%	6,991,113.28 7,017,147.45	91.61 4.42%	6,870,412.50 30,635.25	1.34% (146,734.95)	Aaa / AA+ AAA	3.25 3.09
912828U24	US Treasury Note 2% Due 11/15/2026	7,500,000.00	04/17/2023 3.86%	7,038,574.22 7,064,699.32	92.50 4.42%	6,937,207.50 19,157.61	1.35% (127,491.82)	Aaa / AA+ AAA	3.38 3.20

Holdings Report

Account #70006



CUSIP	Security Description	Par Value/Units	Purchase Date Book Yield	Cost Value Book Value	Mkt Price Mkt YTM	Market Value Accrued Int.	% of Port. Gain/Loss	Moody/S&P Fitch	Maturity Duration
US TREASURY									
912828V98	US Treasury Note 2.25% Due 2/15/2027	3,500,000.00	12/12/2022 3.91%	3,277,695.31 3,306,850.02	92.99 4.36%	3,254,590.50 29,585.64	0.64% (52,259.52)	Aaa / AA+ AAA	3.63 3.39
91282CEF4	US Treasury Note 2.5% Due 3/31/2027	7,500,000.00	06/07/2023 4.11%	7,078,125.00 7,084,797.36	93.71 4.33%	7,028,610.00 47,131.15	1.38% (56,187.36)	Aaa / AA+ AAA	3.75 3.50
91282CEW7	US Treasury Note 3.25% Due 6/30/2027	6,000,000.00	10/21/2022 4.41%	5,707,734.38 5,750,463.27	96.17 4.30%	5,770,314.00 529.89	1.12% 19,850.73	Aaa / AA+ AAA	4.00 3.70
91282CFB2	US Treasury Note 2.75% Due 7/31/2027	7,500,000.00	05/25/2023 4.00%	7,141,113.28 7,149,574.26	94.28 4.29%	7,070,797.50 86,032.46	1.39% (78,776.76)	Aaa / AA+ AAA	4.09 3.76
91282CFH9	US Treasury Note 3.125% Due 8/31/2027	5,000,000.00	02/21/2023 4.23%	4,774,023.44 4,791,680.00	95.64 4.28%	4,781,835.00 52,224.86	0.94% (9,845.00)	Aaa / AA+ AAA	4.17 3.81
91282CFM8	US Treasury Note 4.125% Due 9/30/2027	3,000,000.00	03/08/2023 4.44%	2,961,914.06 2,964,498.87	99.44 4.27%	2,983,242.00 31,106.56	0.59% 18,743.13	Aaa / AA+ AAA	4.25 3.82
9128283F5	US Treasury Note 2.25% Due 11/15/2027	11,500,000.00	Various 3.77%	10,789,375.00 10,803,850.61	92.11 4.25%	10,592,132.50 33,046.88	2.07% (211,718.11)	Aaa / AA+ AAA	4.38 4.08
Total US Treas	sury	242,400,000.00	2.46%	235,838,953.12 236,908,804.63	4.87%	229,389,200.42 848,761.65	44.79% (7,519,604.21)	Aaa / AA+ AAA	2.08 1.96
TOTAL PORTFO	OLIO	530,017,471.79	2.59%	522,212,078.79 523,636,479.46	4.61%	512,191,950.18 1,902,110.26	100.00% (11,444,529.28)	Aa1 / AA+ AAA	1.35 1.27
TOTAL MARKE	T VALUE PLUS ACCRUED					514,094,060.44			

Transaction Ledger

Account #70006



Transaction Type	Settlement Date	CUSIP	Quantity	Security Description	Price	Acq/Disp Yield	Amount	Interest Pur/Sold	Total Amount	Gain/Loss
ACQUISITIONS										
Purchase	06/08/2023	3133EPMB8	5,000,000.00	FFCB Note 4.125% Due 12/8/2025	99.355	4.40%	4,967,750.00	0.00	4,967,750.00	0.00
Purchase	06/09/2023	91282CEF4	7,500,000.00	US Treasury Note 2.5% Due 3/31/2027	94.375	4.11%	7,078,125.00	35,860.66	7,113,985.66	0.00
Purchase	06/14/2023	9128283F5	4,000,000.00	US Treasury Note 2.25% Due 11/15/2027	92.605	4.10%	3,704,218.75	7,336.96	3,711,555.71	0.00
Purchase	06/26/2023	3133EPNG6	5,000,000.00	FFCB Note 4.375% Due 6/23/2026	99.881	4.42%	4,994,050.00	1,822.92	4,995,872.92	0.00
Subtotal			21,500,000.00				20,744,143.75	45,020.54	20,789,164.29	0.00
Security Contribution	06/30/2023	90CASH\$00	2,145,575.85	Cash Custodial Cash Account	1.000		2,145,575.85	0.00	2,145,575.85	0.00
Subtotal			2,145,575.85				2,145,575.85	0.00	2,145,575.85	0.00
TOTAL ACQUIS	SITIONS		23,645,575.85				22,889,719.60	45,020.54	22,934,740.14	0.00
DISPOSITIONS										
Maturity	06/08/2023	3133ELG81	4,000,000.00	FFCB Note 0.3% Due 6/8/2023	100.000		4,000,000.00	0.00	4,000,000.00	0.00
Maturity	06/09/2023	3133834G3	2,750,000.00	FHLB Note 2.125% Due 6/9/2023	100.000		2,750,000.00	0.00	2,750,000.00	0.00
Maturity	06/09/2023	57629WCU2	2,000,000.00	Mass Mutual Global funding Note 0.85% Due 6/9/2023	100.000		2,000,000.00	0.00	2,000,000.00	0.00
Maturity	06/26/2023	3133EKSN7	2,500,000.00	FFCB Note 1.77% Due 6/26/2023	100.000		2,500,000.00	0.00	2,500,000.00	0.00
Maturity	06/26/2023	3137EAES4	3,300,000.00	FHLMC Note 0.25% Due 6/26/2023	100.000		3,300,000.00	0.00	3,300,000.00	0.00
Subtotal			14,550,000.00				14,550,000.00	0.00	14,550,000.00	0.00
Security Withdrawal	06/30/2023	90CHECK\$1	14,236,459.51	Checking Deposit Bank Account	1.000		14,236,459.51	0.00	14,236,459.51	0.00

Transaction Ledger

Account #70006



Transaction Type	Settlement Date	CUSIP	Quantity	Security Description	Price	Acq/Disp Yield	Amount	Interest Pur/Sold	Total Amount	Gain/Loss
DISPOSITIONS										
Security Withdrawal	06/30/2023	90LAIF\$00	10,000,000.00	Local Agency Investment Fund State Pool	1.000		10,000,000.00	0.00	10,000,000.00	0.00
Subtotal			24,236,459.51		-		24,236,459.51	0.00	24,236,459.51	0.00
TOTAL DISPOS	ITIONS		38,786,459.51				38,786,459.51	0.00	38,786,459.51	0.00