Mendocino County Consolidated

Portfolio Summary

As of April 30, 2022



31.5% 16.4%

8.4%

8.4%

6.6%

6.5%

3.3%

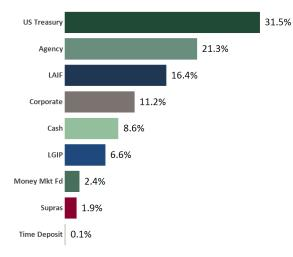
3.1%

84.1%

Account #70006

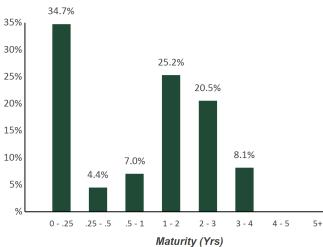
PORTFOLIO CHARACTERISTICS	
Average Modified Duration	1.19
Average Coupon	0.77%
Average Purchase YTM	0.90%
Average Market YTM	1.80%
Average S&P/Moody Rating	AA+/Aa1
Average Final Maturity	1.22 yrs
Average Life	1.22 yrs

SECTOR ALLOCATION



ACCOUNT SUMMARY		
	Beg. Values as of 3/31/22	End Values as of 4/30/22
Market Value	413,945,887	457,305,991
Accrued Interest	581,288	665,364
Total Market Value	414,527,175	457,971,355
Income Earned Cont/WD	232,823	270,660
Par	421,651,304	467,505,746
Book Value	420,871,445	465,814,584
Cost Value	420,448,684	465,423,110

MATURITY DISTRIBUTION



CREDIT QUALITY (S&P)

TOP ISSUERS

CAMP

Total

Government of United States

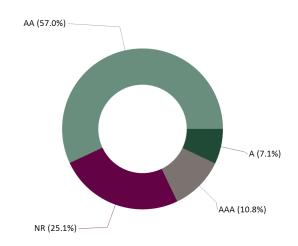
Local Agency Investment Fund Custodial Checking Account

Federal Home Loan Mortgage Corp

Federal National Mortgage Assoc

Federal Farm Credit Bank

Federal Home Loan Bank



As of April 30, 2022

G

County of Mendocino Consolidated

This portfolio is a consolidation of assets managed by Chandler Asset Management and assets managed internally by Client. Chandler relies on Client to provide accurate information for reporting assets and producing this compliance statement.

Category	Standard	Comment
U.S. Treasuries	No limitation; Full Faith and credit of the U.S. are pledged for the payment of principal and interest	Complies
Federal Agencies	30% max per Agency issuer; 20% max callable agency securities; Federal agencies or U.S. government-sponsored enterprise obligations, participations, or other instruments, including those issued by or fully guaranteed as to principal and interest by federal agencies or U.S. government-sponsored enterprises	Complies
Supranational Obligations	"AA" rating category or higher by two NRSROs; 30% max; 10% max per issuer; Unsubordinated obligations issued by IBRD, IFC, or IADB	Complies
Municipal Securities	"A" rating category or higher by a NRSRO; 30% max; 5% max per issuer; Include obligations of the County, the State of California, and any local agency within the State of California; Obligations of any of the other 49 states in addition to California, including bonds payable solely out of the revenues from a revenue-producing property owned, controlled, or operated by a state or by a department, board, agency, or authority of any of the other 49 states in addition to California.	Complies
Corporate Medium Term Notes	"A" rating category or better by two NRSROs; 30% max; 5% max per issuer; Issued by corporations organized and operating within U.S. or by depository institutions licensed by the U.S. or any state and operating within the U.S.	Complies
Asset-Backed Securities (ABS) and Mortgage Pass-Through Securities	"AA" rating category or better by two NRSROs; 20% max (combined Mortgage Pass-Through and Asset-Backed Securities) ; 5% max per issuer in Asset Backed or Commercial Mortgage security issuer. No issuer limitation on any Mortgage security where the issuer is U.S. Treasury or Federal Agency/GSE	Complies
Negotiable Certificates of Deposit (NCD)	"A" rating category or higher by two NRSROs for long-term obligations; and/or "A-1" rating category or higher by two NRSROs for short-term debt obligations; 30% max (including CDARS); 5% max per issuer	Complies
Certificate of Deposit Placement Service (CDARS)	30% max (combined Negotiable Certificates of Deposit including CDARS)	Complies
FDIC Insured Time Deposits (Non- negotiable CD/TD)	Non-Negotiable Certificates of Deposit in state or federally chartered banks, savings and loans, or credit unions; The amount per institution is limited to maximum covered under FDIC; 20% max combined FDIC & Collateralized CD/TD; 5% max per issuer	Complies
Collateralized Time Deposits (Non- negotiable CD/TD)	Non-Negotiable Certificates of Deposit in state or federally chartered banks, savings and loans, or credit unions in excess of insured amounts which are fully collateralized with securities in accordance with California law; 20% max combined FDIC & Collateralized CD/TD; 5% max per issuer	Complies
Banker's Acceptances	"A-1" rating category or higher by two NRSROs for short-term debt obligations; and "A" rating category or higher by two NRSROs for long-term debt obligations; 40% max; 5% max per issuer; 180 days max maturity	Complies
Commercial Paper	"A-1" rating category or higher by two NRSROs for short-term obligations; and "A" rating category or higher by two NRSROs for long-term obligations, if any; 40% max; 5% max per issuer; 270 days max maturity; Issuer is a corporation organized and operating in the U.S. with assets in excess of \$500 million; If the issuer is organized within the U.S. as a special purpose corporation, trust, or limited liability corporation, then the securities must have program-wide credit enhancement including, but not limited to, overcollateralization, letters of credit, or a surety bond.	Complies
Mutual Funds and Money Market Mutual Funds	 Registered with SEC under Investment Company Act of 1940 and meet either of the following criteria: (i) Highest rating by two NRSROs; or (ii) Retained an investment adviser registered or exempt from SEC registration with > 5 years experience managing money market mutual funds with AUM >\$500 million; 20% max combined Money Market Mutual Funds and Mutual Funds; 20% max per Money Market Mutual Fund; 20% max in Mutual Funds; 10% max per Mutual Fund 	Complies
Local Agency Investment Fund (LAIF)	Maximum permitted amount by LAIF	Complies

Local Government Investment Pool (LGIP)		Complies
Repurchase Agreements	No limitation; 1 year max maturity; 102% collateralized; Not used by investment adviser	Complies
Prohibited	Inverse floaters, range notes, mortgage derived interest-only strips; Securities with maturity longer than 5 years (unless approved by the Board of Supervisors); Zero interest accrual if held to maturity; Under a provision sunsetting January 1, 2026, securities backed by the U.S. Government that could result in zero or negative interest accrual if held to maturity are permitted; Trading securities for the sole purpose of speculating on the future direction of interest rates; Purchasing or selling securities on margin; Reverse Repurchase Agreements; Securities lending; Foreign currency denominated securities	Complies
Social and Environmental Concerns	Investments are encouraged in entities that support equality of rights regardless of sex, race, age, disability, or sexual orientation, as well as those entities that practice environmentally sound and fair labor practices. Investments are discouraged in entities that receive a significant portion of their revenues from the manufacturer of tobacco products, firearms, or weapons not used in our national defense.	Complies
Maximum Per Issuer	5% max per issuer, except for U.S. Government securities, LGIPs, Supranationals, and money market mutual funds, or unless otherwise specified in this policy	Complies
Maximum maturity	5 years maximum maturity	Complies

Holdings Report As of April 30, 2022



CUSIP	Security Description	Par Value/Units	Purchase Date Book Yield	Cost Value Book Value	Mkt Price Mkt YTM	Market Value Accrued Int.	% of Port. Gain/Loss	Moody/S&P Fitch	Maturity Duration
AGENCY									
313379Q69	FHLB Note 2.125% Due 6/10/2022	2,215,000.00	06/06/2018 2.81%	2,157,500.82 2,213,428.98	100.17 0.63%	2,218,654.75 18,435.26	0.49% 5,225.77	Aaa / AA+ AAA	0.11 0.11
313383WD9	FHLB Note 3.125% Due 9/9/2022	2,200,000.00	01/16/2019 2.66%	2,235,266.00 2,203,470.96	100.66 1.26%	2,214,610.20 9,930.56	0.49% 11,139.24	Aaa / AA+ AAA	0.36 0.36
3135G0T78	FNMA Note 2% Due 10/5/2022	3,000,000.00	05/20/2019 2.22%	2,979,030.00 2,997,329.85	100.28 1.34%	3,008,499.00 4,333.33	0.66% 11,169.15	Aaa / AA+ AAA	0.43 0.43
3133EKHN9	FFCB Note 2.33% Due 10/18/2022	3,000,000.00	05/01/2019 2.32%	3,001,380.00 3,000,185.45	100.41 1.44%	3,012,387.00 2,524.17	0.66% 12,201.55	Aaa / AA+ AAA	0.47 0.46
313381BR5	FHLB Note 1.875% Due 12/9/2022	3,000,000.00	Various 2.46%	2,931,075.00 2,990,000.58	100.16 1.61%	3,004,719.00 22,187.50	0.66% 14,718.42	Aaa / AA+ AAA	0.61 0.60
3133ELNW0	FFCB Note 1.45% Due 2/21/2023	3,000,000.00	02/14/2020 1.45%	2,999,940.00 2,999,983.80	99.58 1.98%	2,987,346.00 8,458.33	0.65% (12,637.80)	Aaa / AA+ AAA	0.81 0.80
3130ADRG9	FHLB Note 2.75% Due 3/10/2023	3,000,000.00	03/28/2019 2.24%	3,057,120.00 3,012,398.45	100.61 2.03%	3,018,291.00 11,687.50	0.66% 5,892.55	Aaa / AA+ NR	0.86 0.85
3137EAEQ8	FHLMC Note 0.375% Due 4/20/2023	4,235,000.00	Various 0.36%	4,236,232.50 4,235,458.31	98.30 2.16%	4,162,827.13 485.26	0.91% (72,631.18)	Aaa / AA+ AAA	0.97 0.96
3137EAER6	FHLMC Note 0.375% Due 5/5/2023	3,000,000.00	05/05/2020 0.39%	2,998,740.00 2,999,574.62	98.18 2.20%	2,945,397.00 5,500.00	0.64% (54,177.62)	Aaa / AA+ AAA	1.01 1.00
3135G04Q3	FNMA Note 0.25% Due 5/22/2023	3,050,000.00	05/20/2020 0.35%	3,040,819.50 3,046,763.77	97.94 2.22%	2,987,279.80 3,367.71	0.65% (59,483.97)	Aaa / AA+ AAA	1.06 1.05
3133ELG81	FFCB Note 0.3% Due 6/8/2023	4,000,000.00	06/02/2020 0.33%	3,997,000.00 3,998,895.89	97.84 2.29%	3,913,464.00 4,766.67	0.86% (85,431.89)	Aaa / AA+ AAA	1.11 1.09
3133834G3	FHLB Note 2.125% Due 6/9/2023	2,750,000.00	06/10/2019 2.00%	2,763,035.00 2,753,609.42	99.85 2.26%	2,745,875.00 23,050.35	0.60% (7,734.42)	Aaa / AA+ NR	1.11 1.08
3133EKSN7	FFCB Note 1.77% Due 6/26/2023	2,500,000.00	06/21/2019 1.89%	2,488,375.00 2,496,650.15	99.38 2.31%	2,484,560.00 15,364.58	0.55% (12,090.15)	Aaa / AA+ AAA	1.16 1.13
3137EAES4	FHLMC Note 0.25% Due 6/26/2023	3,300,000.00	06/24/2020 0.35%	3,290,364.00 3,296,295.20	97.66 2.31%	3,222,902.10 2,864.58	0.70% (73,393.10)	Aaa / AA+ AAA	1.16 1.14
3135G05G4	FNMA Note 0.25% Due 7/10/2023	3,475,000.00	07/08/2020 0.32%	3,467,528.75 3,472,031.97	97.55 2.34%	3,389,991.08 2,678.65	0.74% (82,040.89)	Aaa / AA+ AAA	1.19 1.18
3133EKZK5	FFCB Note 1.6% Due 8/14/2023	3,000,000.00	08/09/2019 1.63%	2,996,040.00 2,998,726.08	99.08 2.33%	2,972,409.00 10,266.67	0.65% (26,317.08)	Aaa / AA+ AAA	1.29 1.26

As of April 30, 2022



			Dural and Dates	C - + 1/-			0/ - (D	Mar	N A a a a a a a a a a a
CUSIP	Security Description	Par Value/Units	Purchase Date Book Yield	Cost Value Book Value	Mkt Price Mkt YTM	Market Value Accrued Int.	% of Port. Gain/Loss	Moody/S&P Fitch	Maturity Duration
AGENCY									
3133EL3V4	FFCB Note	4,000,000.00	08/12/2020	3,991,640.00	97.31	3,892,516.00	0.85%	Aaa / AA+	1.29
	0.2% Due 8/14/2023		0.27%	3,996,411.69	2.33%	1,711.11	(103,895.69)	AAA	1.27
3137EAEV7	FHLMC Note	4,825,000.00	Various	4,818,968.50	97.23	4,691,135.20	1.02%	Aaa / AA+	1.32
	0.25% Due 8/24/2023		0.29%	4,822,351.58	2.40%	2,244.96	(131,216.38)	AAA	1.30
3133EL6J8	FFCB Note 0.22% Due 9/8/2023	4,000,000.00	09/14/2020 0.26%	3,995,648.00 3,998,020.00	97.00 2.49%	3,879,936.00 1,295.56	0.85% (118,084.00)	Aaa / AA+ AAA	1.36 1.34
		4.045.000.00				·	. , ,		
3137EAEW5	FHLMC Note 0.25% Due 9/8/2023	4,045,000.00	Various 0.25%	4,045,461.15 4,045,219.80	97.06 2.47%	3,926,218.58 1,488.78	0.86% (119,001.22)	Aaa / AA+ AAA	1.36 1.34
3133EMBS0	FFCB Note	4,000,000.00	09/28/2020	3,995,240.00	96.99	3,879,796.00	0.85%	Aaa / AA+	1.42
3133EIVIB50	0.2% Due 10/2/2023	4,000,000.00	09/28/2020	3,995,240.00	2.36%	3,879,796.00	(117,947.89)	Add / AA+ AAA	1.42
3137EAEY1	FHLMC Note	3,900,000.00	10/14/2020	3,885,453.00	96.76	3,773,776.50	0.82%	Aaa / AA+	1.46
5157 E/(E/1	0.125% Due 10/16/2023	3,300,000.00	0.25%	3,892,919.13	2.39%	203.13	(119,142.63)	AAA	1.40
3137EAEZ8	FHLMC Note	4,385,000.00	11/03/2020	4,381,053.50	96.63	4,237,159.72	0.93%	Aaa / AA+	1.52
	0.25% Due 11/6/2023		0.28%	4,383,005.15	2.53%	5,328.99	(145,845.43)	AAA	1.49
3133EMHR6	FFCB Note	5,000,000.00	12/16/2020	5,005,900.00	96.36	4,817,750.00	1.05%	Aaa / AA+	1.58
	0.25% Due 11/27/2023		0.21%	5,003,155.81	2.63%	5,347.22	(185,405.81)	AAA	1.55
3135G06H1	FNMA Note	5,000,000.00	12/16/2020	5,004,400.00	96.49	4,824,595.00	1.05%	Aaa / AA+	1.58
	0.25% Due 11/27/2023		0.22%	5,002,353.49	2.54%	5,347.22	(177,758.49)	AAA	1.55
3137EAFA2	FHLMC Note	2,900,000.00	12/02/2020	2,897,129.00	96.36	2,794,477.70	0.61%	Aaa / AA+	1.60
	0.25% Due 12/4/2023		0.28%	2,898,474.04	2.59%	2,960.42	(103,996.34)	AAA	1.57
3133EMRZ7	FFCB Note	1,845,000.00	02/22/2021	1,844,335.80	95.75	1,766,605.95	0.39%	Aaa / AA+	1.83
	0.25% Due 2/26/2024		0.26%	1,844,596.02	2.65%	832.81	(77,990.07)	AAA	1.79
3130AQF40	FHLB Note 1% Due 12/20/2024	2,000,000.00	12/21/2021 1.03%	1,998,240.00 1,998,449.14	95.38 2.83%	1,907,542.00 7,166.67	0.42% (90,907.14)	Aaa / AA+ AAA	2.64 2.56
						,			
3133ENKS8	FFCB Note 1.125% Due 1/6/2025	5,000,000.00	Various 1.22%	4,986,371.00 4,987,745.14	95.57 2.85%	4,778,685.00 17,187.51	1.05% (209,060.14)	Aaa / AA+ AAA	2.69 2.60
	1.12570 Duc 1/0/2025		1.22/0	, ,	2.0370				
Total Agency		99,625,000.00	0.86%	99,489,286.52 99,585,248.36	2.25%	97,459,405.71 197,659.94	21.32% (2,125,842.65)	Aaa / AA+ AAA	1.26 1.24
		,		-,,		- ,			
CASH									
	Cosh Custodial Cosh Assourt	1 027 020 40	Maxiaur	1 0 7 0 20 10	1.00	1 027 020 40	0.220/		0.00
90CASH\$00	Cash Custodial Cash Account	1,027,830.18	Various 0.00%	1,027,830.18 1,027,830.18	1.00 0.00%	1,027,830.18 0.00	0.22% 0.00	NR / NR NR	0.00 0.00
			0.0070	2,027,0000110	0.0070	0.00	0.00		0.00

Mendocino County Consolidated

Holdings Report

As of April 30, 2022



CUSIP	Security Description	Par Value/Units	Purchase Date Book Yield	Cost Value Book Value	Mkt Price Mkt YTM	Market Value Accrued Int.	% of Port. Gain/Loss	Moody/S&P Fitch	Maturity Duration
CASH									
90CHECK\$1	Checking Deposit Bank Account	38,550,942.47	Various 0.00%	38,550,942.47 38,550,942.47	1.00 0.00%	38,550,942.47 0.00	8.42% 0.00	NR / NR NR	0.00 0.00
Total Cash		39,578,772.65	N/A	39,578,772.65 39,578,772.65	0.00%	39,578,772.65 0.00	8.64% 0.00	NR / NR NR	0.00 0.00
CORPORATE									
911312BC9	UPS Callable Note Cont 4/16/2022 2.35% Due 5/16/2022	1,240,000.00	04/10/2018 2.99%	1,209,632.40 1,239,695.31	100.06 1.10%	1,240,683.24 13,355.83	0.27% 987.93	A2 / A- NR	0.04 0.04
69371RQ33	Paccar Financial Corp Note 2% Due 9/26/2022	1,000,000.00	09/23/2019 2.04%	998,780.00 999,835.26	100.06 1.84%	1,000,641.00 1,944.44	0.22% 805.74	A1 / A+ NR	0.41 0.40
89236TEL5	Toyota Motor Credit Corp Note 2.7% Due 1/11/2023	1,500,000.00	05/20/2019 2.66%	1,501,890.00 1,500,362.37	100.24 2.35%	1,503,601.50 12,375.00	0.33% 3,239.13	A1 / A+ A+	0.70 0.68
69371RQ41	Paccar Financial Corp Note 1.9% Due 2/7/2023	1,000,000.00	10/31/2019 1.90%	999,950.00 999,988.13	99.74 2.24%	997,394.00 4,433.33	0.22% (2,594.13)	A1 / A+ NR	0.78 0.76
89236TJD8	Toyota Motor Credit Corp Note 0.4% Due 4/6/2023	700,000.00	04/06/2021 0.44%	699,433.00 699,734.83	98.10 2.48%	686,667.10 194.44	0.15% (13,067.73)	A1 / A+ A+	0.93 0.92
931142DH3	Wal-Mart Stores Callable Note Cont 1/11/2023 2.55% Due 4/11/2023	1,500,000.00	05/01/2019 2.62%	1,495,965.00 1,499,032.61	100.24 2.20%	1,503,670.50 2,125.00	0.33% 4,637.89	Aa2 / AA AA	0.95 0.69
037833AK6	Apple Inc Note 2.4% Due 5/3/2023	1,000,000.00	05/20/2019 2.65%	990,790.00 997,655.98	100.11 2.29%	1,001,089.00 11,866.67	0.22% 3,433.02	Aaa / AA+ NR	1.01 0.98
037833DV9	Apple Inc Note 0.75% Due 5/11/2023	1,000,000.00	06/26/2020 0.46%	1,008,300.00 1,002,978.47	98.56 2.17%	985,613.00 3,541.67	0.22% (17,365.47)	Aaa / AA+ NR	1.03 1.01
57629WCU2	Mass Mutual Global funding Note 0.85% Due 6/9/2023	2,000,000.00	12/22/2021 0.73%	2,003,420.00 2,002,611.87	97.93 2.76%	1,958,610.00 6,705.56	0.43% (44,001.87)	Aa3 / AA+ AA+	1.11 1.09
24422EVN6	John Deere Capital Corp Note 0.45% Due 1/17/2024	1,960,000.00	03/01/2021 0.47%	1,958,608.40 1,959,169.55	96.08 2.81%	1,883,199.36 2,548.00	0.41% (75,970.19)	A2 / A A	1.72 1.68
69371RR24	Paccar Financial Corp Note 0.35% Due 2/2/2024	540,000.00	01/28/2021 0.39%	539,373.60 539,632.74	95.36 3.09%	514,939.14 467.25	0.11% (24,693.60)	A1 / A+ NR	1.76 1.72

As of April 30, 2022



CUSIP	Security Description	Par Value/Units	Purchase Date Book Yield	Cost Value Book Value	Mkt Price Mkt YTM	Market Value Accrued Int.	% of Port. Gain/Loss	Moody/S&P Fitch	Maturity Duration
CORPORATE									
89114QCQ9	Toronto Dominion Bank Note 0.55% Due 3/4/2024	2,000,000.00	04/20/2021 0.58%	1,998,520.00 1,999,048.67	95.36 3.16%	1,907,132.00 1,741.67	0.42% (91,916.67)	A1 / A AA-	1.85 1.81
808513BN4	Charles Schwab Corp Callable Note Cont 2/18/2024 0.75% Due 3/18/2024	2,300,000.00	Various 0.71%	2,302,710.00 2,301,674.37	95.79 3.07%	2,203,084.90 2,060.41	0.48% (98,589.47)	A2 / A A	1.88 1.84
023135BW5	Amazon.com Inc Note 0.45% Due 5/12/2024	2,500,000.00	12/01/2021 0.93%	2,470,800.00 2,475,683.05	95.50 2.74%	2,387,467.50 5,281.25	0.52% (88,215.55)	A1 / AA AA-	2.04 1.99
14913R2L0	Caterpillar Financial Service Note 0.45% Due 5/17/2024	1,500,000.00	02/09/2022 1.64%	1,460,370.00 1,464,160.28	95.00 2.99%	1,424,941.50 3,075.00	0.31% (39,218.78)	A2 / A A	2.05 2.01
24422EVQ9	John Deere Capital Corp Note 0.45% Due 6/7/2024	1,860,000.00	06/07/2021 0.49%	1,857,675.00 1,858,366.33	95.07 2.88%	1,768,328.04 3,348.00	0.39% (90,038.29)	A2 / A A	2.11 2.06
79466LAG9	Salesforce.com Inc Callable Note Cont 7/15/2022 0.625% Due 7/15/2024	1,735,000.00	12/07/2021 1.04%	1,716,713.10 1,719,468.66	94.78 3.09%	1,644,460.76 3,192.88	0.36% (75,007.90)	A2 / A+ NR	2.21 2.16
59217GEP0	Metlife Note 0.7% Due 9/27/2024	2,000,000.00	12/01/2021 1.20%	1,972,600.00 1,976,567.54	93.81 3.40%	1,876,108.00 1,322.22	0.41% (100,459.54)	Aa3 / AA- AA-	2.41 2.35
74153WCQ0	Pricoa Global Funding Note 1.15% Due 12/6/2024	1,530,000.00	12/01/2021 1.19%	1,528,424.10 1,528,631.53	94.72 3.29%	1,449,200.70 6,989.13	0.32% (79,430.83)	Aa3 / AA- AA-	2.61 2.51
89236TJT3	Toyota Motor Credit Corp Note 1.45% Due 1/13/2025	1,885,000.00	01/10/2022 1.50%	1,882,474.10 1,882,723.00	95.33 3.27%	1,797,060.98 8,199.75	0.39% (85,662.02)	A1 / A+ A+	2.71 2.60
64952WEK5	New York Life Global Note 1.45% Due 1/14/2025	3,265,000.00	01/11/2022 1.49%	3,261,473.80 3,261,818.05	95.29 3.28%	3,111,130.35 14,071.24	0.68% (150,687.70)	Aaa / AA+ AAA	2.71 2.61
78016EYM3	Royal Bank of Canada Note 1.6% Due 1/21/2025	3,000,000.00	01/12/2022 1.60%	3,000,000.00 3,000,000.00	94.98 3.55%	2,849,481.00 13,333.33	0.63% (150,519.00)	A1 / A AA-	2.73 2.62
69371RQ66	Paccar Financial Corp Note 1.8% Due 2/6/2025	2,000,000.00	04/18/2022 2.99%	1,936,520.00 1,937,202.58	96.17 3.26%	1,923,482.00 8,500.00	0.42% (13,720.58)	A1 / A+ NR	2.78 2.66
46647PBY1	JP Morgan Chase & Co Callable Note Cont 2/16/2024 0.563% Due 2/16/2025	2,575,000.00	Various 0.64%	2,568,630.00 2,570,336.58	94.80 2.56%	2,440,986.70 3,020.26	0.53% (129,349.88)	A2 / A- AA-	2.80 2.74
59217GEW5	Metlife Note 2.8% Due 3/21/2025	960,000.00	03/14/2022 2.83%	959,145.60 959,177.56	98.03 3.52%	941,112.96 2,986.67	0.21% (18,064.60)	Aa3 / AA- AA-	2.89 2.74
023135CE4	Amazon.com Inc Note 3% Due 4/13/2025	2,000,000.00	04/18/2022 2.93%	2,003,780.00 2,003,741.82	99.80 3.07%	1,996,084.00 3,000.00	0.44% (7,657.82)	A1 / AA AA-	2.96 2.80

Account #70006

Holdings Report

As of April 30, 2022



CUSIP	Security Description	Par Value/Units	Purchase Date Book Yield	Cost Value Book Value	Mkt Price Mkt YTM	Market Value Accrued Int.	% of Port. Gain/Loss	Moody/S&P Fitch	Maturity Duration
CORPORATE									
87612EBL9	Target Corp Callable Note Cont 4/15/25 2.25% Due 4/15/2025	1,000,000.00	02/22/2022 2.10%	1,004,390.00 1,004,130.14	97.14 3.27%	971,388.00 1,000.00	0.21% (32,742.14)	A2 / A A	2.96 2.83
06406RBC0	Bank of NY Mellon Corp Callable Note Cont 3/25/2025 3.35% Due 4/25/2025	2,740,000.00	04/19/2022 3.35%	2,739,616.40 2,739,618.15	99.86 3.40%	2,736,177.70 1,274.86	0.60% (3,440.45)	A1 / A AA-	2.99 2.82
037833DT4	Apple Inc Callable Note Cont 4/11/2025 1.125% Due 5/11/2025	2,000,000.00	04/26/2022 2.95%	1,894,800.00 1,895,084.58	94.32 3.10%	1,886,356.00 10,625.00	0.41% (8,728.58)	Aaa / AA+ NR	3.03 2.92
857477BR3	State Street Bank Callable Note Cont 2/6/2025 1.746% Due 2/6/2026	2,900,000.00	Various 2.61%	2,815,820.00 2,816,003.00	95.27 3.17%	2,762,737.20 11,814.60	0.61% (53,265.80)	A1 / A AA-	3.78 3.58
Total Corporate	2	53,190,000.00	1.68%	52,780,604.50 52,834,133.01	2.94%	51,352,828.13 164,393.46	11.25% (1,481,304.88)	A1 / A+ AA-	2.20 2.11
LAIF									
90LAIF\$00	Local Agency Investment Fund State Pool	75,000,000.00	Various 0.60%	75,000,000.00 75,000,000.00	1.00 0.60%	75,000,000.00 32,392.66	16.38% 0.00	NR / NR NR	0.00 0.00
Total LAIF		75,000,000.00	0.60%	75,000,000.00 75,000,000.00	0.60%	75,000,000.00 32,392.66	16.38% 0.00	NR / NR NR	0.00 0.00
LOCAL GOV INV	/ESTMENT POOL								
90CAMP\$00	California Asset Mgmt Program CAMP	30,000,000.00	Various 0.52%	30,000,000.00 30,000,000.00	1.00 0.52%	30,000,000.00 0.00	6.55% 0.00	NR / AAA NR	0.00 0.00
Total Local Gov	Investment Pool	30,000,000.00	0.52%	30,000,000.00 30,000,000.00	0.52%	30,000,000.00 0.00	6.55% 0.00	NR / AAA NR	0.00 0.00
MONEY MARKE	I FUND								
261908107	Dreyfus Trsy/Agcy Cash Management 521	10,861,973.77	Various 0.21%	10,861,973.77 10,861,973.77	1.00 0.21%	10,861,973.77 0.00	2.37% 0.00	Aaa / AAA NR	0.00 0.00
Total Money M	arket Fund	10,861,973.77	0.21%	10,861,973.77 10,861,973.77	0.21%	10,861,973.77 0.00	2.37% 0.00	Aaa / AAA NR	0.00 0.00

As of April 30, 2022



CUSIP	Security Description	Par Value/Units	Purchase Date Book Yield	Cost Value Book Value	Mkt Price Mkt YTM	Market Value Accrued Int.	% of Port. Gain/Loss	Moody/S&P Fitch	Maturity Duration
SUPRANATION	JAL								
4581X0CZ9	Inter-American Dev Bank Note 1.75% Due 9/14/2022	2,000,000.00	05/04/2018 2.93%	1,904,540.00 1,991,834.87	100.13 1.38%	2,002,692.00 4,569.44	0.44% 10,857.13	Aaa / AAA AAA	0.38 0.37
459058JV6	Intl. Bank Recon & Development Note 0.125% Due 4/20/2023	3,310,000.00	04/13/2021 0.23%	3,303,148.30 3,306,677.39	97.94 2.28%	3,241,777.59 126.42	0.71% (64,899.80)	Aaa / AAA AAA	0.97 0.96
4581X0DM7	Inter-American Dev Bank Note 0.5% Due 5/24/2023	2,500,000.00	04/23/2021 0.21%	2,515,200.00 2,507,790.75	98.04 2.38%	2,450,875.00 5,451.39	0.54% (56,915.75)	Aaa / AAA NR	1.07 1.05
459058JM6	Intl. Bank Recon & Development Note 0.25% Due 11/24/2023	1,090,000.00	11/17/2020 0.32%	1,087,656.50 1,088,775.82	96.39 2.62%	1,050,640.10 1,188.40	0.23% (38,135.72)	Aaa / AAA AAA	1.57 1.54
Total Suprana	tional	8,900,000.00	0.84%	8,810,544.80 8,895,078.83	2.14%	8,745,984.69 11,335.65	1.91% (149,094.14)	Aaa / AAA AAA	0.93 0.92
TIME DEPOSIT									
90MEND\$15	Savings Bank of Mendocino Coun Time Deposit 0.5% Due 3/3/2023	250,000.00	03/03/2022 0.50%	250,000.00 250,000.00	100.00 0.50%	250,000.00 204.86	0.05% 0.00	NR / NR NR	0.84 0.85
99MEND\$15	Community First Credit Union Time Deposit 0.449% Due 3/20/2023	250,000.00	03/20/2022 0.45%	250,000.00 250,000.00	100.00 0.45%	250,000.00 130.96	0.05% 0.00	NR / NR NR	0.89 0.90
Total Time De	posit	500,000.00	0.47%	500,000.00 500,000.00	0.47%	500,000.00 335.82	0.11% 0.00	NR / NR NR	0.86 0.87
US TREASURY									
9128282P4	US Treasury Note 1.875% Due 7/31/2022	3,000,000.00	12/28/2018 2.53%	2,932,851.56 2,995,328.36	100.23 0.96%	3,006,915.00 13,984.81	0.66% 11,586.64	Aaa / AA+ AAA	0.25 0.25
912828L24	US Treasury Note 1.875% Due 8/31/2022	6,000,000.00	Various 1.30%	6,032,929.69 6,011,226.74	100.23 1.19%	6,013,596.00 18,953.80	1.32% 2,369.26	Aaa / AA+ AAA	0.34 0.33
91282CAR2	US Treasury Note 0.125% Due 10/31/2022	4,000,000.00	10/29/2020 0.15%	3,997,968.75 3,999,489.40	99.33 1.48%	3,973,124.00 13.59	0.87% (26,365.40)	Aaa / AA+ AAA	0.50 0.50
912828M80	US Treasury Note 2% Due 11/30/2022	6,300,000.00	Various 1.84%	6,281,332.03 6,306,121.41	100.23 1.60%	6,314,521.50 52,615.38	1.39% 8,400.09	Aaa / AA+ AAA	0.59 0.58
912828592	US Treasury Note 1.25% Due 7/31/2023	3,000,000.00	11/27/2019 1.62%	2,960,507.81 2,986,560.87	98.64 2.35%	2,959,335.00 9,323.20	0.65% (27,225.87)	Aaa / AA+ AAA	1.25 1.23

As of April 30, 2022



CUSIP	Security Description	Par Value/Units	Purchase Date Book Yield	Cost Value Book Value	Mkt Price Mkt YTM	Market Value Accrued Int.	% of Port. Gain/Loss	Moody/S&P Fitch	Maturity Duration
US TREASURY									
912828T26	US Treasury Note 1.375% Due 9/30/2023	3,000,000.00	12/19/2019 1.71%	2,963,554.69 2,986,346.21	98.50 2.46%	2,954,883.00 3,493.85	0.65% (31,463.21)	Aaa / AA+ AAA	1.42 1.39
912828T91	US Treasury Note 1.625% Due 10/31/2023	3,500,000.00	Various 0.86%	3,589,628.91 3,539,508.28	98.71 2.51%	3,454,745.00 154.56	0.75% (84,763.28)	Aaa / AA+ AAA	1.50 1.47
91282CAW1	US Treasury Note 0.25% Due 11/15/2023	5,000,000.00	04/26/2021 0.25%	4,999,414.06 4,999,646.05	96.58 2.52%	4,829,100.00 5,766.57	1.06% (170,546.05)	Aaa / AA+ AAA	1.55 1.52
91282CBA8	US Treasury Note 0.125% Due 12/15/2023	4,000,000.00	12/17/2020 0.19%	3,992,343.75 3,995,842.35	96.14 2.57%	3,845,468.00 1,881.87	0.84% (150,374.35)	Aaa / AA+ AAA	1.63 1.60
91282CBE0	US Treasury Note 0.125% Due 1/15/2024	4,000,000.00	01/12/2021 0.24%	3,985,781.25 3,991,897.26	95.88 2.60%	3,835,156.00 1,464.09	0.84% (156,741.26)	Aaa / AA+ AAA	1.71 1.69
91282CBM2	US Treasury Note 0.125% Due 2/15/2024	4,000,000.00	Various 0.26%	3,984,375.01 3,990,551.79	95.64 2.63%	3,825,468.00 1,035.92	0.84% (165,083.79)	Aaa / AA+ AAA	1.80 1.77
91282CBR1	US Treasury Note 0.25% Due 3/15/2024	4,000,000.00	03/24/2021 0.30%	3,994,062.50 3,996,260.36	95.62 2.66%	3,824,688.00 1,277.17	0.84% (171,572.36)	Aaa / AA+ AAA	1.88 1.85
91282CBV2	US Treasury Note 0.375% Due 4/15/2024	5,000,000.00	04/14/2021 0.36%	5,001,757.81 5,001,146.75	95.60 2.70%	4,780,080.00 819.67	1.04% (221,066.75)	Aaa / AA+ AAA	1.96 1.93
91282CCC3	US Treasury Note 0.25% Due 5/15/2024	1,750,000.00	05/27/2021 0.31%	1,747,128.91 1,748,024.97	95.13 2.72%	1,664,755.75 2,018.30	0.36% (83,269.22)	Aaa / AA+ AAA	2.04 2.01
91282CCG4	US Treasury Note 0.25% Due 6/15/2024	2,500,000.00	06/10/2021 0.33%	2,494,238.28 2,495,920.53	94.87 2.75%	2,371,777.50 2,352.34	0.52% (124,143.03)	Aaa / AA+ AAA	2.13 2.09
91282CCL3	US Treasury Note 0.375% Due 7/15/2024	4,000,000.00	08/05/2021 0.37%	4,001,093.75 4,000,820.82	94.92 2.76%	3,796,876.00 4,392.27	0.83% (203,944.82)	Aaa / AA+ AAA	2.21 2.17
91282CCT6	US Treasury Note 0.375% Due 8/15/2024	4,000,000.00	09/24/2021 0.52%	3,983,750.00 3,987,083.33	94.66 2.79%	3,786,248.00 3,107.73	0.83% (200,835.33)	Aaa / AA+ AAA	2.30 2.25
912828YE4	US Treasury Note 1.25% Due 8/31/2024	6,000,000.00	04/28/2022 2.73%	5,800,078.13 5,800,545.78	96.52 2.80%	5,790,936.00 12,635.87	1.27% (9,609.78)	Aaa / AA+ AAA	2.34 2.27
91282CCX7	US Treasury Note 0.375% Due 9/15/2024	3,300,000.00	09/24/2021 0.54%	3,283,886.72 3,287,097.48	94.42 2.82%	3,115,794.00 1,580.50	0.68% (171,303.48)	Aaa / AA+ AAA	2.38 2.33
91282CDB4	US Treasury Note 0.625% Due 10/15/2024	6,500,000.00	Various 0.75%	6,478,105.47 6,480,743.31	94.82 2.82%	6,163,573.00 1,775.96	1.35% (317,170.31)	Aaa / AA+ AAA	2.46 2.41
912828YM6	US Treasury Note 1.5% Due 10/31/2024	6,000,000.00	04/27/2022 2.67%	5,830,781.25 5,831,334.86	96.80 2.84%	5,807,814.00 244.57	1.27% (23,520.86)	Aaa / AA+ AAA	2.51 2.43

As of April 30, 2022



CUSIP	Security Description	Par Value/Units	Purchase Date Book Yield	Cost Value Book Value	Mkt Price Mkt YTM	Market Value Accrued Int.	% of Port. Gain/Loss	Moody/S&P Fitch	Maturity Duration
US TREASURY	1								
91282CDH1	US Treasury Note 0.75% Due 11/15/2024	6,500,000.00	Various 0.95%	6,462,460.94 6,467,172.72	94.89 2.85%	6,167,889.00 22,489.64	1.35% (299,283.72)	Aaa / AA+ AAA	2.55 2.48
91282CDN8	US Treasury Note 1% Due 12/15/2024	5,000,000.00	01/04/2022 1.02%	4,996,484.38 4,996,863.74	95.38 2.84%	4,768,945.00 18,818.68	1.05% (227,918.74)	Aaa / AA+ AAA	2.63 2.55
912828252	US Treasury Note 1.375% Due 1/31/2025	5,000,000.00	01/05/2022 1.11%	5,040,039.06 5,035,931.57	96.09 2.86%	4,804,295.00 17,092.54	1.05% (231,636.57)	Aaa / AA+ AAA	2.76 2.66
912828ZC7	US Treasury Note 1.125% Due 2/28/2025	5,000,000.00	01/07/2022 1.21%	4,987,304.69 4,988,535.41	95.32 2.86%	4,765,820.00 9,476.90	1.04% (222,715.41)	Aaa / AA+ AAA	2.84 2.75
912828ZF0	US Treasury Note 0.5% Due 3/31/2025	5,000,000.00	04/05/2021 0.67%	4,966,601.56 4,975,553.72	93.42 2.87%	4,671,095.00 2,117.49	1.02% (304,458.72)	Aaa / AA+ AAA	2.92 2.86
912828ZL7	US Treasury Note 0.375% Due 4/30/2025	4,000,000.00	01/13/2021 0.39%	3,996,875.00 3,997,816.29	92.87 2.87%	3,714,688.00 40.76	0.81% (283,128.29)	Aaa / AA+ AAA	3.00 2.94
912828ZT0	US Treasury Note 0.25% Due 5/31/2025	4,500,000.00	07/16/2021 0.61%	4,437,597.66 4,450,201.96	92.25 2.89%	4,151,425.50 4,697.80	0.91% (298,776.46)	Aaa / AA+ AAA	3.09 3.03
912828ZW3	US Treasury Note 0.25% Due 6/30/2025	6,000,000.00	Various 1.72%	5,713,945.32 5,726,378.02	92.04 2.90%	5,522,580.00 5,013.82	1.21% (203,798.02)	Aaa / AA+ AAA	3.17 3.11
91282CAB7	US Treasury Note 0.25% Due 7/31/2025	4,250,000.00	10/06/2021 0.75%	4,169,482.42 4,181,389.54	91.79 2.91%	3,901,036.75 2,641.57	0.85% (280,352.79)	Aaa / AA+ AAA	3.25 3.19
912828K74	US Treasury Note 2% Due 8/15/2025	5,000,000.00	04/08/2022 2.79%	4,875,195.31 4,877,237.94	97.15 2.91%	4,857,615.00 20,718.23	1.07% (19,622.94)	Aaa / AA+ AAA	3.30 3.15
91282CAJ0	US Treasury Note 0.25% Due 8/31/2025	4,750,000.00	03/22/2022 2.42%	4,411,933.59 4,422,422.52	91.58 2.92%	4,350,145.00 2,000.68	0.95% (72,277.52)	Aaa / AA+ AAA	3.34 3.27
9128285C0	US Treasury Note 3% Due 9/30/2025	6,000,000.00	04/21/2022 2.96%	6,008,437.50 6,008,377.09	100.28 2.91%	6,016,638.00 15,245.90	1.32% 8,260.91	Aaa / AA+ AAA	3.42 3.22
Total US Trea	sury	149,850,000.00	1.19%	148,401,927.76 148,559,377.43	2.58%	143,807,026.00 259,246.03	31.46% (4,752,351.43)	Aaa / AA+ AAA	2.19 2.14
TOTAL PORTF	OLIO	467,505,746.42	0.90%	465,423,110.00 465,814,584.05	1.80%	457,305,990.95 665,363.56	100.00% (8,508,593.10)	Aa1 / AA+ AAA	1.22
		,000,,, 10,142				457,971,354.51	(2,222,000,20)		