Portfolio Summary

Account #70006

As of February 28, 2022



Average Modified Duration	1.29
Average Coupon	0.65%
Average Purchase YTM	0.72%
Average Market YTM	1.03%
Average S&P/Moody Rating	AA+/Aa1
Average Final Maturity	1.31 yrs
Average Life	1.31 yrs

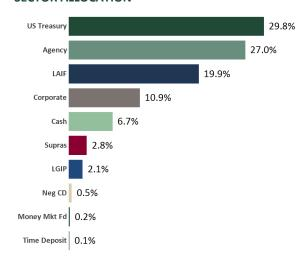
ACCOUNT SUMMARY

	Beg. Values as of 1/31/22	End Values as of 2/28/22
Market Value	396,861,875	376,167,078
Accrued Interest	536,303	574,369
Total Market Value	397,398,178	376,741,448
Income Earned	215,966	216,509
Cont/WD		
Par	399,534,449	380,056,399
Book Value	399,064,043	379,570,139
Cost Value	398,667,657	379,118,112

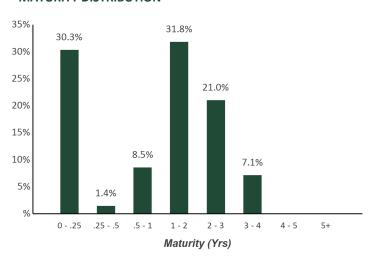
TOP ISSUERS

Government of United States	29.8%
Local Agency Investment Fund	19.9%
Federal Farm Credit Bank	10.4%
Federal Home Loan Mortgage Corp	8.0%
Custodial Checking Account	6.6%
Federal National Mortgage Assoc	4.5%
Federal Home Loan Bank	4.1%
CAMP	2.1%
Total	85.5%

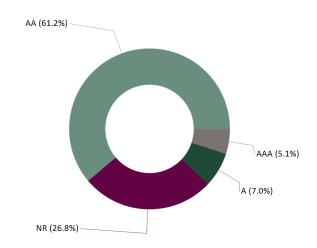
SECTOR ALLOCATION



MATURITY DISTRIBUTION



CREDIT QUALITY (S&P)



Statement of Compliance

As of February 28, 2022



County of Mendocino Consolidated

This portfolio is a consolidation of assets managed by Chandler Asset Management and assets managed internally by Client. Chandler relies on Client to provide accurate information for reporting assets and producing this compliance statement.

Category	Standard	Comment
U.S. Treasuries	No limitation; Full Faith and credit of the U.S. are pledged for the payment of principal and interest	Complies
Federal Agencies	30% max per Agency issuer; 20% max callable agency securities; Federal agencies or U.S. government-sponsored enterprise obligations, participations, or other instruments, including those issued by or fully guaranteed as to principal and interest by federal agencies or U.S. government-sponsored enterprises	Complies
Supranational Obligations	"AA" rating category or higher by two NRSROs; 30% max; 10% max per issuer; Unsubordinated obligations issued by IBRD, IFC, or IADB	Complies
Municipal Securities	"A" rating category or higher by a NRSRO; 30% max; 5% max per issuer; Include obligations of the County, the State of California, and any local agency within the State of California; Obligations of any of the other 49 states in addition to California, including bonds payable solely out of the revenues from a revenue-producing property owned, controlled, or operated by a state or by a department, board, agency, or authority of any of the other 49 states in addition to California.	Complies
Corporate Medium Term Notes	"A" rating category or better by two NRSROs; 30% max; 5% max per issuer; Issued by corporations organized and operating within U.S. or by depository institutions licensed by the U.S. or any state and operating within the U.S.	Complies
Asset-Backed Securities (ABS) and Mortgage Pass-Through Securities	"AA" rating category or better by two NRSROs; 20% max (combined Mortgage Pass-Through and Asset-Backed Securities); 5% max per issuer in Asset Backed or Commercial Mortgage security issuer. No issuer limitation on any Mortgage security where the issuer is U.S. Treasury or Federal Agency/GSE	Complies
Negotiable Certificates of Deposit (NCD)	"A" rating category or higher by two NRSROs for long-term obligations; and/or "A-1" rating category or higher by two NRSROs for short-term debt obligations; 30% max (including CDARS); 5% max per issuer	Complies
Certificate of Deposit Placement Service (CDARS)	30% max (combined Negotiable Certificates of Deposit including CDARS)	Complies
FDIC Insured Time Deposits (Non- negotiable CD/TD)	Non-Negotiable Certificates of Deposit in state or federally chartered banks, savings and loans, or credit unions; The amount per institution is limited to maximum covered under FDIC; 20% max combined FDIC & Collateralized CD/TD; 5% max per issuer	Complies
Collateralized Time Deposits (Non- negotiable CD/TD)	Non-Negotiable Certificates of Deposit in state or federally chartered banks, savings and loans, or credit unions in excess of insured amounts which are fully collateralized with securities in accordance with California law; 20% max combined FDIC & Collateralized CD/TD; 5% max per issuer	Complies
Banker's Acceptances	"A-1" rating category or higher by two NRSROs for short-term debt obligations; and "A" rating category or higher by two NRSROs for long-term debt obligations; 40% max; 5% max per issuer; 180 days max maturity	Complies
Commercial Paper	"A-1" rating category or higher by two NRSROs for short-term obligations; and "A" rating category or higher by two NRSROs for long-term obligations, if any; 40% max; 5% max per issuer; 270 days max maturity; Issuer is a corporation organized and operating in the U.S. with assets in excess of \$500 million; If the issuer is organized within the U.S. as a special purpose corporation, trust, or limited liability corporation, then the securities must have program-wide credit enhancement including, but not limited to, overcollateralization, letters of credit, or a surety bond.	Complies

Mutual Funds and Money Market Mutual Funds	Registered with SEC under Investment Company Act of 1940 and meet either of the following criteria: (i) Highest rating by two NRSROs; or (ii) Retained an investment adviser registered or exempt from SEC registration with > 5 years experience managing money market mutual funds with AUM >\$500 million; 20% max combined Money Market Mutual Funds and Mutual Funds; 20% max per Money Market Mutual Fund; 20% max in Mutual Funds; 10% max per Mutual Fund	Complies
Local Agency Investment Fund (LAIF)	Maximum permitted amount by LAIF	Complies
Local Government Investment Pool (LGIP)		Complies
Repurchase Agreements	No limitation; 1 year max maturity; 102% collateralized; Not used by investment adviser	Complies
Prohibited	Inverse floaters, range notes, mortgage derived interest-only strips; Securities with maturity longer than 5 years (unless approved by the Board of Supervisors); Zero interest accrual if held to maturity; Under a provision sunsetting January 1, 2026, securities backed by the U.S. Government that could result in zero or negative interest accrual if held to maturity are permitted; Trading securities for the sole purpose of speculating on the future direction of interest rates; Purchasing or selling securities on margin; Reverse Repurchase Agreements; Securities lending; Foreign currency denominated securities	Complies
Social and Environmental Concerns	Investments are encouraged in entities that support equality of rights regardless of sex, race, age, disability, or sexual orientation, as well as those entities that practice environmentally sound and fair labor practices. Investments are discouraged in entities that receive a significant portion of their revenues from the manufacturer of tobacco products, firearms, or weapons not used in our national defense.	Complies
Maximum Per Issuer	5% max per issuer, except for U.S. Government securities, LGIPs, Supranationals, and money market mutual funds, or unless otherwise specified in this policy	Complies
Maximum maturity	5 years maximum maturity	Complies

Holdings Report

Account #70006



CUSIP	Security Description	Par Value/Units	Purchase Date Book Yield	Cost Value Book Value	Mkt Price Mkt YTM	Market Value Accrued Int.	% of Port. Gain/Loss	Moody/S&P Fitch	Maturity Duration
AGENCY									
313379Q69	FHLB Note 2.125% Due 6/10/2022	2,215,000.00	06/06/2018 2.81%	2,157,500.82 2,211,033.18	100.49 0.40%	2,225,826.92 10,590.47	0.59% 14,793.74	Aaa / AA+ AAA	0.28 0.28
313383WD9	FHLB Note 3.125% Due 9/9/2022	2,200,000.00	01/16/2019 2.66%	2,235,266.00 2,205,087.21	101.32 0.62%	2,229,099.40 32,847.22	0.60% 24,012.19	Aaa / AA+ AAA	0.53 0.52
3135G0T78	FNMA Note 2% Due 10/5/2022	3,000,000.00	05/20/2019 2.22%	2,979,030.00 2,996,292.41	100.68 0.86%	3,020,451.00 24,333.33	0.81% 24,158.59	Aaa / AA+ AAA	0.60 0.60
3133EKHN9	FFCB Note 2.33% Due 10/18/2022	3,000,000.00	05/01/2019 2.32%	3,001,380.00 3,000,252.00	101.10 0.61%	3,032,877.00 25,824.17	0.81% 32,625.00	Aaa / AA+ AAA	0.64 0.63
313381BR5	FHLB Note 1.875% Due 12/9/2022	3,000,000.00	Various 2.46%	2,931,075.00 2,987,252.99	100.77 0.88%	3,023,082.00 12,812.50	0.81% 35,829.01	Aaa / AA+ AAA	0.78 0.77
3135G0T94	FNMA Note 2.375% Due 1/19/2023	2,700,000.00	03/18/2019 2.46%	2,691,819.00 2,698,109.38	101.13 1.10%	2,730,480.30 7,481.25	0.73% 32,370.92	Aaa / AA+ AAA	0.89 0.88
3133ELNW0	FFCB Note 1.45% Due 2/21/2023	3,000,000.00	02/14/2020 1.45%	2,999,940.00 2,999,980.46	100.60 0.83%	3,018,030.00 1,208.33	0.80% 18,049.54	Aaa / AA+ AAA	0.98 0.97
3130ADRG9	FHLB Note 2.75% Due 3/10/2023	3,000,000.00	03/28/2019 2.24%	3,057,120.00 3,014,814.76	101.75 1.04%	3,052,632.00 39,187.50	0.82% 37,817.24	Aaa / AA+ NR	1.03 1.01
3137EAEQ8	FHLMC Note 0.375% Due 4/20/2023	4,235,000.00	Various 0.36%	4,236,232.50 4,235,537.28	99.13 1.14%	4,198,295.26 5,779.01	1.12% (37,242.02)	Aaa / AA+ AAA	1.14 1.14
3137EAER6	FHLMC Note 0.375% Due 5/5/2023	3,000,000.00	05/05/2020 0.39%	2,998,740.00 2,999,504.30	99.08 1.16%	2,972,376.00 3,625.00	0.79% (27,128.30)	Aaa / AA+ AAA	1.18 1.18
3135G04Q3	FNMA Note 0.25% Due 5/22/2023	3,050,000.00	05/20/2020 0.35%	3,040,819.50 3,046,252.34	98.88 1.16%	3,015,940.65 2,096.88	0.80% (30,311.69)	Aaa / AA+ AAA	1.23 1.22
3133ELG81	FFCB Note 0.3% Due 6/8/2023	4,000,000.00	06/02/2020 0.33%	3,997,000.00 3,998,728.77	98.79 1.26%	3,951,412.00 2,766.67	1.05% (47,316.77)	Aaa / AA+ AAA	1.27 1.27
3133834G3	FHLB Note 2.125% Due 6/9/2023	2,750,000.00	06/10/2019 2.00%	2,763,035.00 2,754,154.40	101.06 1.29%	2,779,023.50 13,310.76	0.74% 24,869.10	Aaa / AA+ NR	1.28 1.26
3133EKSN7	FFCB Note 1.77% Due 6/26/2023	2,500,000.00	06/21/2019 1.89%	2,488,375.00 2,496,164.78	100.90 1.08%	2,522,592.50 7,989.58	0.67% 26,427.72	Aaa / AA+ AAA	1.32 1.31
3137EAES4	FHLMC Note 0.25% Due 6/26/2023	3,300,000.00	06/24/2020 0.35%	3,290,364.00 3,295,758.40	98.73 1.22%	3,258,099.90 1,489.58	0.87% (37,658.50)	Aaa / AA+ AAA	1.32 1.32
3135G05G4	FNMA Note 0.25% Due 7/10/2023	3,475,000.00	07/08/2020 0.32%	3,467,528.75 3,471,615.76	98.59 1.29%	3,426,061.58 1,230.73	0.91% (45,554.18)	Aaa / AA+ AAA	1.36 1.36

Holdings Report

Account #70006



CUSIP	Security Description	Par Value/Units	Purchase Date Book Yield	Cost Value Book Value	Mkt Price Mkt YTM	Market Value Accrued Int.	% of Port. Gain/Loss	Moody/S&P Fitch	Maturity Duration
AGENCY									
3133EKZK5	FFCB Note 1.6% Due 8/14/2023	3,000,000.00	08/09/2019 1.63%	2,996,040.00 2,998,560.74	100.63 1.16%	3,018,981.00 2,266.67	0.80% 20,420.26	Aaa / AA+ AAA	1.46 1.44
3133EL3V4	FFCB Note 0.2% Due 8/14/2023	4,000,000.00	08/12/2020 0.27%	3,991,640.00 3,995,945.97	98.62 1.15%	3,944,860.00 377.78	1.05% (51,085.97)	Aaa / AA+ AAA	1.46 1.45
3137EAEV7	FHLMC Note 0.25% Due 8/24/2023	4,825,000.00	Various 0.29%	4,818,968.50 4,822,015.01	98.50 1.27%	4,752,460.95 234.55	1.26% (69,554.06)	Aaa / AA+ AAA	1.48 1.48
3133EL6J8	FFCB Note 0.22% Due 9/8/2023	4,000,000.00	09/14/2020 0.26%	3,995,648.00 3,997,776.00	98.53 1.20%	3,941,060.00 4,228.89	1.05% (56,716.00)	Aaa / AA+ AAA	1.53 1.52
3137EAEW5	FHLMC Note 0.25% Due 9/8/2023	4,045,000.00	Various 0.25%	4,045,461.15 4,045,246.89	98.41 1.30%	3,980,769.45 4,859.62	1.06% (64,477.44)	Aaa / AA+ AAA	1.53 1.51
3133EMBS0	FFCB Note 0.2% Due 10/2/2023	4,000,000.00	09/28/2020 0.24%	3,995,240.00 3,997,478.72	98.07 1.43%	3,922,736.00 3,311.11	1.04% (74,742.72)	Aaa / AA+ AAA	1.59 1.58
3137EAEY1	FHLMC Note 0.125% Due 10/16/2023	3,900,000.00	10/14/2020 0.25%	3,885,453.00 3,892,108.75	98.05 1.34%	3,823,930.50 1,828.13	1.02% (68,178.25)	Aaa / AA+ AAA	1.63 1.62
3137EAEZ8	FHLMC Note 0.25% Due 11/6/2023	4,385,000.00	11/03/2020 0.28%	4,381,053.50 4,382,785.49	98.14 1.37%	4,303,285.53 3,501.91	1.14% (79,499.96)	Aaa / AA+ AAA	1.69 1.67
3135G06H1	FNMA Note 0.25% Due 11/27/2023	5,000,000.00	12/16/2020 0.22%	5,004,400.00 5,002,603.16	98.01 1.41%	4,900,345.00 3,263.89	1.30% (102,258.16)	Aaa / AA+ AAA	1.75 1.73
3133EMHR6	FFCB Note 0.25% Due 11/27/2023	5,000,000.00	12/16/2020 0.21%	5,005,900.00 5,003,490.60	98.14 1.33%	4,907,170.00 3,263.89	1.30% (96,320.60)	Aaa / AA+ AAA	1.75 1.73
3137EAFA2	FHLMC Note 0.25% Due 12/4/2023	2,900,000.00	12/02/2020 0.28%	2,897,129.00 2,898,314.11	98.01 1.40%	2,842,229.10 1,752.08	0.75% (56,085.01)	Aaa / AA+ AAA	1.76 1.75
3133EMRZ7	FFCB Note 0.25% Due 2/26/2024	1,845,000.00	02/22/2021 0.26%	1,844,335.80 1,844,559.02	97.57 1.49%	1,800,236.61 64.06	0.48% (44,322.41)	Aaa / AA+ AAA	1.99 1.98
3130AQF40	FHLB Note 1% Due 12/20/2024	2,000,000.00	12/21/2021 1.03%	1,998,240.00 1,998,351.01	98.38 1.59%	1,967,670.00 3,833.33	0.52% (30,681.01)	Aaa / AA+ AAA	2.81 2.75
3133ENKS8	FFCB Note 1.125% Due 1/6/2025	5,000,000.00	Various 1.22%	4,986,371.00 4,986,983.12	98.59 1.63%	4,929,700.00 7,812.51	1.31% (57,283.12)	Aaa / AA+ AAA	2.86 2.79
Total Agency		102,325,000.00	0.90%	102,181,105.52 102,276,757.01	1.20%	101,491,714.15 233,171.40	27.00% (785,042.86)	Aaa / AA+ AAA	1.41 1.40

Holdings Report

Account #70006



CUSIP	Security Description	Par Value/Units	Purchase Date Book Yield	Cost Value Book Value	Mkt Price Mkt YTM	Market Value Accrued Int.	% of Port. Gain/Loss	Moody/S&P Fitch	Maturity Duration
CASH									
90CHECK\$1	Checking Deposit Bank Account	25,015,928.67	Various 0.00%	25,015,928.67 25,015,928.67	1.00 0.00%	25,015,928.67 0.00	6.64% 0.00	NR / NR NR	0.00 0.00
90CASH\$00	Cash Custodial Cash Account	293,769.22	Various 0.00%	293,769.22 293,769.22	1.00 0.00%	293,769.22 0.00	0.08%	NR / NR NR	0.00 0.00
Total Cash		25,309,697.89	N/A	25,309,697.89 25,309,697.89	0.00%	25,309,697.89 0.00	6.72% 0.00	NR / NR NR	0.00 0.00
CORPORATE									
911312BC9	UPS Callable Note Cont 4/16/2022 2.35% Due 5/16/2022	1,240,000.00	04/10/2018 2.99%	1,209,632.40 1,238,456.23	99.91 2.74%	1,238,919.96 8,499.17	0.33% 463.73	A2 / A- NR	0.21 0.22
69371RQ33	Paccar Financial Corp Note 2% Due 9/26/2022	1,000,000.00	09/23/2019 2.04%	998,780.00 999,767.35	100.61 0.94%	1,006,078.00 8,611.11	0.27% 6,310.65	A1 / A+ NR	0.58 0.57
89236TEL5	Toyota Motor Credit Corp Note 2.7% Due 1/11/2023	1,500,000.00	05/20/2019 2.66%	1,501,890.00 1,500,449.05	101.22 1.28%	1,518,352.50 5,625.00	0.40% 17,903.45	A1 / A+ A+	0.87 0.86
69371RQ41	Paccar Financial Corp Note 1.9% Due 2/7/2023	1,000,000.00	10/31/2019 1.90%	999,950.00 999,985.56	100.58 1.28%	1,005,816.00 1,266.67	0.27% 5,830.44	A1 / A+ NR	0.94 0.93
89236TJD8	Toyota Motor Credit Corp Note 0.4% Due 4/6/2023	700,000.00	04/06/2021 0.44%	699,433.00 699,687.25	98.91 1.40%	692,336.40 1,127.78	0.18% (7,350.85)	A1 / A+ A+	1.10 1.09
931142DH3	Wal-Mart Stores Callable Note Cont 1/11/2023 2.55% Due 4/11/2023	1,500,000.00	05/01/2019 2.62%	1,495,965.00 1,498,861.56	101.12 1.26%	1,516,839.00 14,875.00	0.41% 17,977.44	Aa2 / AA AA	1.12 0.85
037833AK6	Apple Inc Note 2.4% Due 5/3/2023	1,000,000.00	05/20/2019 2.65%	990,790.00 997,266.38	101.28 1.30%	1,012,809.00 7,866.67	0.27% 15,542.62	Aaa / AA+ NR	1.18 1.16
037833DV9	Apple Inc Note 0.75% Due 5/11/2023	1,000,000.00	06/26/2020 0.46%	1,008,300.00 1,003,462.97	99.38 1.27%	993,830.00 2,291.67	0.26% (9,632.97)	Aaa / AA+ NR	1.20 1.19
57629WCU2	Mass Mutual Global funding Note 0.85% Due 6/9/2023	2,000,000.00	12/22/2021 0.73%	2,003,420.00 2,003,006.24	99.10 1.56%	1,982,082.00 3,872.22	0.53% (20,924.24)	Aa3 / AA+ AA+	1.28 1.26
24422EVN6	John Deere Capital Corp Note 0.45% Due 1/17/2024	1,960,000.00	03/01/2021 0.47%	1,958,608.40 1,959,088.63	97.81 1.63%	1,917,085.80 1,078.00	0.51% (42,002.83)	A2 / A A	1.88 1.86
69371RR24	Paccar Financial Corp Note 0.35% Due 2/2/2024	540,000.00	01/28/2021 0.39%	539,373.60 539,597.85	97.32 1.77%	525,547.98 152.25	0.14% (14,049.87)	A1 / A+ NR	1.93 1.91
89114QCQ9	Toronto Dominion Bank Note 0.55% Due 3/4/2024	2,000,000.00	04/20/2021 0.58%	1,998,520.00 1,998,962.45	97.18 1.99%	1,943,524.00 5,408.33	0.52% (55,438.45)	A1 / A AA-	2.01 1.98

Holdings Report

Account #70006



CUSIP	Security Description	Par Value/Units	Purchase Date Book Yield	Cost Value Book Value	Mkt Price Mkt YTM	Market Value Accrued Int.	% of Port. Gain/Loss	Moody/S&P Fitch	Maturity Duration
CORPORATE									
808513BN4	Charles Schwab Corp Callable Note Cont 2/18/2024 0.75% Due 3/18/2024	2,300,000.00	Various 0.71%	2,302,710.00 2,301,831.19	97.89 1.80%	2,251,479.20 7,810.41	0.60% (50,351.99)	A2 / A A	2.05 2.02
023135BW5	Amazon.com Inc Note 0.45% Due 5/12/2024	2,500,000.00	12/01/2021 0.93%	2,470,800.00 2,473,683.95	97.65 1.54%	2,441,150.00 3,406.25	0.65% (32,533.95)	A1 / AA AA-	2.20 2.18
14913R2L0	Caterpillar Financial Service Note 0.45% Due 5/17/2024	1,500,000.00	02/09/2022 1.64%	1,460,370.00 1,461,233.61	97.14 1.77%	1,457,025.00 1,950.00	0.39% (4,208.61)	A2 / A A	2.22 2.19
24422EVQ9	John Deere Capital Corp Note 0.45% Due 6/7/2024	1,860,000.00	06/07/2021 0.49%	1,857,675.00 1,858,236.57	97.04 1.78%	1,804,932.84 1,953.00	0.48% (53,303.73)	A2 / A A	2.27 2.24
79466LAG9	Salesforce.com Inc Callable Note Cont 7/15/2022 0.625% Due 7/15/2024	1,735,000.00	12/07/2021 1.04%	1,716,713.10 1,718,293.21	97.29 1.79%	1,688,057.84 1,385.59	0.45% (30,235.37)	A2 / A+ NR	2.38 2.34
59217GEP0	Metlife Note 0.7% Due 9/27/2024	2,000,000.00	12/01/2021 1.20%	1,972,600.00 1,974,943.25	96.25 2.20%	1,925,088.00 5,950.00	0.51% (49,855.25)	Aa3 / AA- AA-	2.58 2.53
74153WCQ0	Pricoa Global Funding Note 1.15% Due 12/6/2024	1,530,000.00	12/01/2021 1.19%	1,528,424.10 1,528,543.66	97.58 2.05%	1,493,044.38 4,056.63	0.40% (35,499.28)	Aa3 / AA- AA-	2.77 2.70
89236TJT3	Toyota Motor Credit Corp Note 1.45% Due 1/13/2025	1,885,000.00	01/10/2022 1.50%	1,882,474.10 1,882,582.42	98.44 2.01%	1,855,612.85 3,644.33	0.49% (26,969.57)	A1 / A+ A+	2.88 2.79
64952WEK5	New York Life Global Note 1.45% Due 1/14/2025	3,265,000.00	01/11/2022 1.49%	3,261,473.80 3,261,621.80	98.57 1.96%	3,218,268.06 6,180.83	0.86% (43,353.74)	Aaa / AA+ AAA	2.88 2.80
78016EYM3	Royal Bank of Canada Note 1.6% Due 1/21/2025	3,000,000.00	01/12/2022 1.60%	3,000,000.00 3,000,000.00	98.26 2.22%	2,947,938.00 5,333.33	0.78% (52,062.00)	A1 / A AA-	2.90 2.81
46647PBY1	JP Morgan Chase & Co Callable Note Cont 2/16/2024 0.563% Due 2/16/2025	2,575,000.00	Various 0.61%	2,568,630.00 2,570,058.23	97.06 1.56%	2,499,179.13 604.05	0.66% (70,879.10)	A2 / A- AA-	2.97 2.92
87612EBL9	Target Corp Callable Note Cont 4/15/25 2.25% Due 4/15/2025	1,000,000.00	02/22/2022 2.10%	1,004,390.00 1,004,370.31	100.68 2.02%	1,006,790.00 8,500.00	0.27% 2,419.69	A2 / A A	3.13 2.90
857477BR3	State Street Bank Callable Note Cont 2/6/2025 1.746% Due 2/6/2026	900,000.00	02/02/2022 1.75%	900,000.00 900,000.00	98.89 2.06%	890,054.10 1,047.60	0.24% (9,945.90)	A1 / A AA-	3.94 3.77
Total Corporate	9	41,490,000.00	1.30%	41,330,922.50 41,373,989.72	1.77%	40,831,840.04 112,495.89	10.87% (542,149.68)	A1 / A+ AA-	2.12 2.07

Holdings Report

Account #70006



CUSIP	Security Description	Par Value/Units	Purchase Date Book Yield	Cost Value Book Value	Mkt Price Mkt YTM	Market Value Accrued Int.	% of Port. Gain/Loss	Moody/S&P Fitch	Maturity Duration
LAIF									
90LAIF\$00	Local Agency Investment Fund State Pool	75,000,000.00	Various 0.29%	75,000,000.00 75,000,000.00	1.00 0.29%	75,000,000.00 30,882.69	19.92% 0.00	NR / NR NR	0.00 0.00
Total LAIF		75,000,000.00	0.29%	75,000,000.00 75,000,000.00	0.29%	75,000,000.00 30,882.69	19.92% 0.00	NR / NR NR	0.00 0.00
LOCAL GOV IN	IVESTMENT POOL								
90CAMP\$00	California Asset Mgmt Program CAMP	8,000,000.00	Various 0.07%	8,000,000.00 8,000,000.00	1.00 0.07%	8,000,000.00	2.12%	NR / AAA NR	0.00
Total Local Go	ov Investment Pool	8,000,000.00	0.07%	8,000,000.00 8,000,000.00	0.07%	8,000,000.00	2.12% 0.00	NR / AAA NR	0.00
MONEY MARK	KET FUND								
261908107	Dreyfus Trsy/Agcy Cash Management 521	681,701.26	Various 0.02%	681,701.26 681,701.26	1.00 0.02%	681,701.26 0.00	0.18% 0.00	Aaa / AAA NR	0.00 0.00
Total Money N	Market Fund	681,701.26	0.02%	681,701.26 681,701.26	0.02%	681,701.26 0.00	0.18% 0.00	Aaa / AAA NR	0.00 0.00
NEGOTIABLE (CD								
89114W7M1	Toronto Dominion Yankee CD 0.24% Due 4/28/2022	1,750,000.00	04/29/2021 0.24%	1,749,999.94 1,749,999.99	99.99 0.28%	1,749,895.00 3,581.67	0.47% (104.99)	P-1 / A-1 F-1+	0.16 0.16
Total Negotial	ble CD	1,750,000.00	0.24%	1,749,999.94 1,749,999.99	0.28%	1,749,895.00 3,581.67	0.47% (104.99)	Aaa / AA AAA	0.16 0.16
SUPRANATION	NAL								
4581X0CN6	Inter-American Dev Bank Note 1.75% Due 4/14/2022	1,500,000.00	04/24/2018 2.92%	1,434,810.00 1,498,020.46	100.17 0.45%	1,502,481.00 9,989.58	0.40% 4,460.54	Aaa / AAA AAA	0.12 0.13
4581X0CZ9	Inter-American Dev Bank Note 1.75% Due 9/14/2022	2,000,000.00	05/04/2018 2.93%	1,904,540.00 1,988,172.57	100.48 0.87%	2,009,508.00 16.236.11	0.54% 21.335.43	Aaa / AAA AAA	0.54 0.54

Holdings Report

Account #70006



CUSIP	Security Description	Par Value/Units	Purchase Date Book Yield	Cost Value Book Value	Mkt Price Mkt YTM	Market Value Accrued Int.	% of Port. Gain/Loss	Moody/S&P Fitch	Maturity Duration
SUPRANATION	AL								
459058JV6	Intl. Bank Recon & Development Note 0.125% Due 4/20/2023	3,310,000.00	04/13/2021 0.23%	3,303,148.30 3,306,104.86	98.82 1.16%	3,271,104.19 1,505.59	0.87% (35,000.67)	Aaa / AAA AAA	1.14 1.14
4581X0DM7	Inter-American Dev Bank Note 0.5% Due 5/24/2023	2,500,000.00	04/23/2021 0.21%	2,515,200.00 2,509,015.59	99.12 1.22%	2,477,935.00 3,368.06	0.66% (31,080.59)	Aaa / AAA NR	1.23 1.23
459058JM6	Intl. Bank Recon & Development Note 0.25% Due 11/24/2023	1,090,000.00	11/17/2020 0.32%	1,087,656.50 1,088,645.26	98.04 1.40%	1,068,604.39 734.24	0.28% (20,040.87)	Aaa / AAA AAA	1.74 1.72
Total Supranat	ional	10,400,000.00	1.14%	10,245,354.80 10,389,958.74	1.04%	10,329,632.58 31,833.58	2.75% (60,326.16)	Aaa / AAA AAA	0.96 0.95
TIME DEPOSIT									
90MEND\$13	Savings Bank of Mendocino Coun Time Deposit 0.5% Due 3/3/2022	250,000.00	03/03/2021 0.50%	250,000.00 250,000.00	100.00 0.50%	250,000.00 613.01	0.07% 0.00	NR / NR NR	0.01 0.01
99MEND\$14	Community First Credit Union Time Deposit 0.55% Due 3/20/2022	250,000.00	03/20/2021 0.55%	250,000.00 250,000.00	100.00 0.55%	250,000.00 610.27	0.07% 0.00	NR / NR NR	0.05 0.05
Total Time Dep	osit	500,000.00	0.53%	500,000.00 500,000.00	0.52%	500,000.00 1,223.28	0.13% 0.00	NR / NR NR	0.03
US TREASURY									
9128282P4	US Treasury Note 1.875% Due 7/31/2022	3,000,000.00	12/28/2018 2.53%	2,932,851.56 2,992,196.82	100.54 0.60%	3,016,056.00 4,506.22	0.80% 23,859.18	Aaa / AA+ AAA	0.42 0.42
912828L24	US Treasury Note 1.875% Due 8/31/2022	3,000,000.00	10/15/2019 1.60%	3,022,968.75 3,004,003.13	100.58 0.71%	3,017,460.00 152.85	0.80% 13,456.87	Aaa / AA+ AAA	0.50 0.50
91282CAR2	US Treasury Note 0.125% Due 10/31/2022	4,000,000.00	10/29/2020 0.15%	3,997,968.75 3,999,319.20	99.56 0.78%	3,982,500.00 1,671.27	1.06% (16,819.20)	Aaa / AA+ AAA	0.67 0.67
912828M80	US Treasury Note 2% Due 11/30/2022	2,300,000.00	04/17/2019 2.38%	2,270,082.03 2,293,799.15	100.82 0.91%	2,318,777.20 11,500.00	0.62% 24,978.05	Aaa / AA+ AAA	0.75 0.74
912828R69	US Treasury Note 1.625% Due 5/31/2023	2,500,000.00	04/11/2019 2.30%	2,433,593.75 2,479,906.27	100.55 1.18%	2,513,867.50 10,156.25	0.67% 33,961.23	Aaa / AA+ AAA	1.25 1.23
912828S92	US Treasury Note 1.25% Due 7/31/2023	3,000,000.00	11/27/2019 1.62%	2,960,507.81 2,984,763.09	99.99 1.26%	2,999,766.00 3,004.14	0.80% 15,002.91	Aaa / AA+ AAA	1.42 1.40

Holdings Report

Account #70006



CUSIP	Security Description	Par Value/Units	Purchase Date Book Yield	Cost Value Book Value	Mkt Price Mkt YTM	Market Value Accrued Int.	% of Port. Gain/Loss	Moody/S&P Fitch	Maturity Duration
US TREASURY									
912828T26	US Treasury Note 1.375% Due 9/30/2023	3,000,000.00	12/19/2019 1.71%	2,963,554.69 2,984,735.23	100.07 1.33%	3,002,226.00 17,225.27	0.80% 17,490.77	Aaa / AA+ AAA	1.59 1.55
912828T91	US Treasury Note 1.625% Due 10/31/2023	3,500,000.00	Various 0.86%	3,589,628.91 3,543,906.09	100.42 1.37%	3,514,630.00 19,010.70	0.94% (29,276.09)	Aaa / AA+ AAA	1.67 1.63
91282CAW1	US Treasury Note 0.25% Due 11/15/2023	5,000,000.00	04/26/2021 0.25%	4,999,414.06 4,999,607.70	98.10 1.38%	4,905,080.00 3,660.22	1.30% (94,527.70)	Aaa / AA+ AAA	1.71 1.69
91282CBA8	US Treasury Note 0.125% Due 12/15/2023	4,000,000.00	12/17/2020 0.19%	3,992,343.75 3,995,414.66	97.75 1.40%	3,910,000.00 1,043.96	1.04% (85,414.66)	Aaa / AA+ AAA	1.79 1.78
91282CBE0	US Treasury Note 0.125% Due 1/15/2024	4,000,000.00	01/12/2021 0.24%	3,985,781.25 3,991,105.17	97.59 1.43%	3,903,752.00 621.55	1.04% (87,353.17)	Aaa / AA+ AAA	1.88 1.86
91282CBM2	US Treasury Note 0.125% Due 2/15/2024	4,000,000.00	Various 0.26%	3,984,375.01 3,989,671.88	97.47 1.43%	3,898,908.00 193.38	1.03% (90,763.88)	Aaa / AA+ AAA	1.96 1.95
91282CBR1	US Treasury Note 0.25% Due 3/15/2024	4,000,000.00	03/24/2021 0.30%	3,994,062.50 3,995,926.85	97.55 1.47%	3,902,188.00 4,613.26	1.04% (93,738.85)	Aaa / AA+ AAA	2.04 2.02
91282CBV2	US Treasury Note 0.375% Due 4/15/2024	5,000,000.00	04/14/2021 0.36%	5,001,757.81 5,001,244.58	97.68 1.49%	4,883,985.00 7,057.01	1.30% (117,259.58)	Aaa / AA+ AAA	2.13 2.10
91282CCC3	US Treasury Note 0.25% Due 5/15/2024	1,750,000.00	05/27/2021 0.31%	1,747,128.91 1,747,863.25	97.28 1.51%	1,702,352.75 1,281.08	0.45% (45,510.50)	Aaa / AA+ AAA	2.21 2.19
91282CCG4	US Treasury Note 0.25% Due 6/15/2024	2,500,000.00	06/10/2021 0.33%	2,494,238.28 2,495,599.85	97.13 1.53%	2,428,320.00 1,304.95	0.64% (67,279.85)	Aaa / AA+ AAA	2.30 2.27
91282CCL3	US Treasury Note 0.375% Due 7/15/2024	4,000,000.00	08/05/2021 0.37%	4,001,093.75 4,000,882.94	97.30 1.53%	3,892,188.00 1,864.64	1.03% (108,694.94)	Aaa / AA+ AAA	2.38 2.35
91282CCT6	US Treasury Note 0.375% Due 8/15/2024	4,000,000.00	09/24/2021 0.52%	3,983,750.00 3,986,141.98	97.17 1.55%	3,886,876.00 580.11	1.03% (99,265.98)	Aaa / AA+ AAA	2.46 2.44
91282CCX7	US Treasury Note 0.375% Due 9/15/2024	3,300,000.00	09/24/2021 0.54%	3,283,886.72 3,286,190.74	97.04 1.57%	3,202,161.60 5,708.91	0.85% (84,029.14)	Aaa / AA+ AAA	2.55 2.51
91282CDB4	US Treasury Note 0.625% Due 10/15/2024	6,500,000.00	Various 0.75%	6,478,105.47 6,479,435.22	97.56 1.58%	6,341,309.00 15,290.18	1.69% (138,126.22)	Aaa / AA+ AAA	2.63 2.58
91282CDH1	US Treasury Note 0.75% Due 11/15/2024	6,500,000.00	Various 0.95%	6,462,460.94 6,465,017.21	97.76 1.60%	6,354,257.00 14,274.86	1.69% (110,760.21)	Aaa / AA+ AAA	2.72 2.66
91282CDN8	US Treasury Note 1% Due 12/15/2024	5,000,000.00	01/04/2022 1.02%	4,996,484.38 4,996,664.25	98.37 1.60%	4,918,360.00 10,439.56	1.31% (78,304.25)	Aaa / AA+ AAA	2.80 2.73

Holdings Report

Account #70006



CUSIP	Security Description	Par Value/Units	Purchase Date Book Yield	Cost Value Book Value	Mkt Price Mkt YTM	Market Value Accrued Int.	% of Port. Gain/Loss	Moody/S&P Fitch	Maturity Duration
US TREASURY									
912828Z52	US Treasury Note 1.375% Due 1/31/2025	5,000,000.00	01/05/2022 1.11%	5,040,039.06 5,038,110.33	99.34 1.61%	4,966,795.00 5,507.60	1.32% (71,315.33)	Aaa / AA+ AAA	2.93 2.85
912828ZC7	US Treasury Note 1.125% Due 2/28/2025	5,000,000.00	01/07/2022 1.21%	4,987,304.69 4,987,859.07	98.56 1.62%	4,927,930.00 152.85	1.31% (59,929.07)	Aaa / AA+ AAA	3.00 2.93
912828ZF0	US Treasury Note 0.5% Due 3/31/2025	5,000,000.00	04/05/2021 0.67%	4,966,601.56 4,974,153.51	96.60 1.63%	4,830,080.00 10,439.56	1.28% (144,073.51)	Aaa / AA+ AAA	3.09 3.03
912828ZL7	US Treasury Note 0.375% Due 4/30/2025	4,000,000.00	01/13/2021 0.39%	3,996,875.00 3,997,694.64	96.08 1.65%	3,843,280.00 5,013.81	1.02% (154,414.64)	Aaa / AA+ AAA	3.17 3.12
912828ZT0	US Treasury Note 0.25% Due 5/31/2025	4,500,000.00	07/16/2021 0.61%	4,437,597.66 4,447,504.20	95.54 1.67%	4,299,084.00 2,812.50	1.14% (148,420.20)	Aaa / AA+ AAA	3.25 3.21
912828ZW3	US Treasury Note 0.25% Due 6/30/2025	3,000,000.00	09/29/2021 0.74%	2,945,390.63 2,951,453.91	95.40 1.67%	2,861,952.00 1,243.09	0.76% (89,501.91)	Aaa / AA+ AAA	3.34 3.30
91282CAB7	US Treasury Note 0.25% Due 7/31/2025	4,250,000.00	10/06/2021 0.75%	4,169,482.42 4,177,863.65	95.26 1.68%	4,048,456.50 851.17	1.07% (129,407.15)	Aaa / AA+ AAA	3.42 3.38
Total US Treasury		114,600,000.00	0.80%	114,119,330.10 114,288,034.57	1.44%	112,272,597.55 161,180.95	29.84% (2,015,437.02)	Aaa / AA+ AAA	2.24 2.21
TOTAL PORTFO	DLIO	380,056,399.15	0.72%	379,118,112.01 379,570,139.18	1.03%	376,167,078.47 574,369.46	100.00% (3,403,060.71)	Aa1 / AA+ AAA	1.31 1.29
TOTAL MARKET VALUE PLUS ACCRUED						376,741,447.93			