Mendocino County Consolidated

Portfolio Summary

As of November 30, 2021

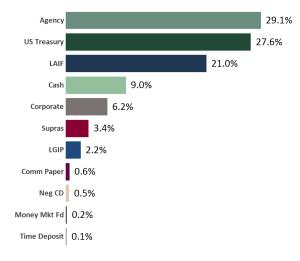


27.6%

Account #70006

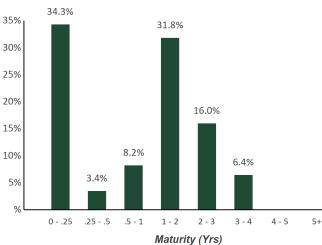
PORTFOLIO CHARACTERISTICS	
Average Modified Duration	1.19
Average Coupon	0.61%
Average Purchase YTM	0.66%
Average Market YTM	0.39%
Average S&P/Moody Rating	AA+/Aaa
Average Final Maturity	1.21 yrs
Average Life	1.20 yrs

SECTOR ALLOCATION



ACCOUNT SUMMARY		
	Beg. Values as of 10/31/21	End Values as of 11/30/21
Market Value	336,399,032	356,854,727
Accrued Interest	462,340	495,366
Total Market Value	336,861,372	357,350,093
Income Earned Cont/WD	199,918	192,611
Par	336,264,210	356,899,542
Book Value	335,861,437	356,500,115
Cost Value	335,427,801	356,080,052

MATURITY DISTRIBUTION

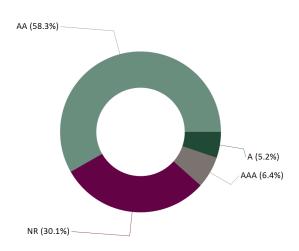


21.0% Local Agency Investment Fund Federal Farm Credit Bank 10.6% Federal Home Loan Mortgage Corp 9.1% **Custodial Checking Account** 8.5% Federal National Mortgage Assoc 4.8% Federal Home Loan Bank 4.6% CAMP 2.2% Total 88.6%

CREDIT QUALITY (S&P)

TOP ISSUERS

Government of United States



Statement of Compliance

As of November 30, 2021



County of Mendocino Consolidated

This portfolio is a consolidation of assets managed by Chandler Asset Management and assets managed internally by Client. Chandler relies on Client to provide accurate information for reporting assets and producing this compliance statement.

Category	Standard	Comment
U.S. Treasuries	No limitation; Full Faith and credit of the U.S. are pledged for the payment of principal and interest	Complies
Federal Agencies	25% max per issuer; Federal agencies or U.S. government-sponsored enterprise obligations, participations, or other instruments, including those issued by or fully guaranteed as to principal and interest by federal agencies or U.S. government-sponsored enterprises	Complies
Supranational Obligations	"AA" rating category or higher by two NRSROs; 30% max; 10% max per issuer; Unsubordinated obligations issued by the International Bank for Reconstruction and Development ("IBRD"), International Finance Corporation ("IFC") or Inter- American Development Bank ("IADB")	Complies
Municipal Securities	"A" rating category or higher by a NRSRO; 30% max; 5% max per issuer; Include obligations of the County, the State of California, and any local agency within the State of California; Obligations of any of the other 49 states in addition to California, including bonds payable solely out of the revenues from a revenue-producing property owned, controlled, or operated by a state or by a department, board, agency, or authority of any of the other 49 states in addition to California.	Complies
Corporate Medium Term Notes	"A" rating category or better by two NRSROs; 30% max; 5% max per issuer; Issued by corporations organized and operating within U.S. or by depository institutions licensed by the U.S. or any state and operating within the U.S.	Complies
Asset-Backed Securities (ABS) and Mortgage Pass-Through Securities	"AA" rating category or better by two NRSROs; 20% max (combined Mortgage Pass-Through and Asset-Backed Securities) ; 5% max per issuer in Asset Backed or Commercial Mortgage security issuer. No issuer limitation on any Mortgage security where the issuer is U.S. Treasury or Federal agency/GSE	Complies
Negotiable Certificates of Deposit	"A" rating category or higher by two NRSROs for long-term obligations; and/or "A-1" rating category or higher by two NRSROs for short-term debt obligations; 30% max (including CDARS); 5% max per issuer	Complies
Certificate of Deposit Placement Service (CDARS)	30% max (combined Negotiable Certificates of Deposit including CDARS)	Complies
FDIC Insured Time Deposits (Non- negotiable CD/TD)	The amount per institution is limited to maximum covered under FDIC; 20% combined FDIC & Collateralized CD/TD; 5% max per issuer; Non-Negotiable Certificates of Deposit in state or federally chartered banks, savings and loans, or credit unions	Complies
Collateralized Time Deposits (Non- negotiable CD/TD)	20% combined FDIC & Collateralized CD/TD; 5% max per issuer; Non-Negotiable Certificates of Deposit in state or federally chartered banks, savings and loans, or credit unions in excess of insured amounts which are fully collateralized with securities in accordance with California law	Complies
Banker's Acceptances	"A-1" rating category or higher by two NRSROs for short-term debt obligations; and "A" rating category or higher by two NRSROs for long-term debt obligations; 40% max; 5% max per issuer; 180 days max maturity	Complies
Commercial Paper	"A-1" rating category or higher by two NRSROs for short-term obligations; and "A" rating category or higher by two NRSROs for long-term obligations; 40% max; 5% max per issuer; 270 days max maturity; Issuer is a corporation organized and operating in the U.S. with assets in excess of \$500 million	Complies
Mutual Funds and Money Market Mutual Funds	Highest rating or "AAA" rated by two NRSROs; or SEC registered adviser with AUM >\$500 million and experience greater than 5 years; 20% max in Mutual Funds; 10% max per Mutual Fund; 20% max in Money Market Mutual Funds; 20% max per Money Market Mutual Fund	Complies
Local Agency Investment Fund (LAIF)	Maximum permitted amount by LAIF	Complies
Local Government Investment Pool (LGIP)		Complies
Repurchase Agreements	No limitation; 1 year maximum maturity; 102% collateralized; Not used by investment adviser	Complies

Prohibited	Inverse floaters, range notes, mortgage derived interest-only strips; Securities with maturity longer than 5 years (unless approved by the Board of Supervisors); Zero interest accrual if held to maturity; Trading securities for the sole purpose of speculating on the future direction of interest rates; Purchasing or selling securities on margin; Reverse Repurchase Agreements; Securities lending; Foreign currency denominated securities	Complies
Social and Environmental Concerns	Investments are encouraged in entities that support equality of rights regardless of sex, race, age, disability, or sexual orientation, as well as those entities that practice environmentally sound and fair labor practices. Investments are discouraged in entities that receive a significant portion of their revenues from the manufacturer of tobacco products, firearms, or weapons not used in our national defense.	Complies
Maximum Per Issuer	5% max per issuer, unless otherwise specified in the policy	Complies
Maximum maturity	5 years maximum maturity	Complies

Account #70006



CUSIP	Security Description	Par Value/Units	Purchase Date Book Yield	Cost Value Book Value	Mkt Price Mkt YTM	Market Value Accrued Int.	% of Port. Gain/Loss	Moody/S&P Fitch	Maturity Duration
AGENCY									
3137EADB2	FHLMC Note 2.375% Due 1/13/2022	2,000,000.00	07/30/2018 2.86%	1,968,440.00 1,998,924.66	100.27 0.13%	2,005,352.00 18,208.33	0.57% 6,427.34	Aaa / AA+ AAA	0.12 0.12
313378WG2	FHLB Note 2.5% Due 3/11/2022	3,000,000.00	04/09/2018 2.65%	2,983,650.00 2,998,857.44	100.68 0.07%	3,020,424.00 16,666.67	0.85% 21,566.56	Aaa / AA+ NR	0.28 0.28
3133ELYR9	FFCB Note 0.25% Due 5/6/2022	3,205,000.00	04/30/2020 0.31%	3,200,929.65 3,204,130.17	100.06 0.11%	3,206,929.41 556.42	0.90% 2,799.24	Aaa / AA+ AAA	0.43 0.43
313379Q69	FHLB Note 2.125% Due 6/10/2022	2,215,000.00	06/06/2018 2.81%	2,157,500.82 2,207,498.40	101.07 0.10%	2,238,620.76 22,357.66	0.63% 31,122.36	Aaa / AA+ AAA	0.53 0.52
313383WD9	FHLB Note 3.125% Due 9/9/2022	2,200,000.00	01/16/2019 2.66%	2,235,266.00 2,207,471.83	102.27 0.19%	2,249,959.80 15,659.72	0.63% 42,487.97	Aaa / AA+ AAA	0.78 0.77
3135G0T78	FNMA Note 2% Due 10/5/2022	3,000,000.00	05/20/2019 2.22%	2,979,030.00 2,994,761.75	101.48 0.25%	3,044,481.00 9,333.33	0.85% 49,719.25	Aaa / AA+ AAA	0.85 0.84
3133EKHN9	FFCB Note 2.33% Due 10/18/2022	3,000,000.00	05/01/2019 2.32%	3,001,380.00 3,000,350.18	101.90 0.18%	3,056,859.00 8,349.17	0.86% 56,508.82	Aaa / AA+ AAA	0.88 0.88
313381BR5	FHLB Note 1.875% Due 12/9/2022	3,000,000.00	Various 2.46%	2,931,075.00 2,983,199.17	101.65 0.27%	3,049,356.00 26,875.00	0.86% 66,156.83	Aaa / AA+ AAA	1.02 1.01
3135G0T94	FNMA Note 2.375% Due 1/19/2023	2,700,000.00	03/18/2019 2.46%	2,691,819.00 2,697,584.21	102.38 0.28%	2,764,187.10 23,512.50	0.78% 66,602.89	Aaa / AA+ AAA	1.14 1.12
3133ELNW0	FFCB Note 1.45% Due 2/21/2023	3,000,000.00	02/14/2020 1.45%	2,999,940.00 2,999,975.53	101.43 0.28%	3,042,825.00 12,083.33	0.85% 42,849.47	Aaa / AA+ AAA	1.23 1.21
3130ADRG9	FHLB Note 2.75% Due 3/10/2023	3,000,000.00	03/28/2019 2.24%	3,057,120.00 3,018,379.81	103.00 0.39%	3,090,105.00 18,562.50	0.87% 71,725.19	Aaa / AA+ NR	1.27 1.26
3137EAEQ8	FHLMC Note 0.375% Due 4/20/2023	4,235,000.00	Various 0.36%	4,236,232.50 4,235,653.79	99.99 0.38%	4,234,474.86 1,808.70	1.19% (1,178.93)	Aaa / AA+ AAA	1.39 1.38
3137EAER6	FHLMC Note 0.375% Due 5/5/2023	3,000,000.00	05/05/2020 0.39%	2,998,740.00 2,999,400.55	99.96 0.40%	2,998,806.00 812.50	0.84% (594.55)	Aaa / AA+ AAA	1.43 1.42
3135G04Q3	FNMA Note 0.25% Due 5/22/2023	3,050,000.00	05/20/2020 0.35%	3,040,819.50 3,045,497.78	99.78 0.40%	3,043,274.75 190.63	0.85% (2,223.03)	Aaa / AA+ AAA	1.47 1.47
3133ELG81	FFCB Note 0.3% Due 6/8/2023	4,000,000.00	06/02/2020 0.33%	3,997,000.00 3,998,482.19	99.84 0.41%	3,993,584.00 5,766.67	1.12% (4,898.19)	Aaa / AA+ AAA	1.52 1.51
3133834G3	FHLB Note 2.125% Due 6/9/2023	2,750,000.00	06/10/2019 2.00%	2,763,035.00 2,754,958.48	102.58 0.42%	2,821,071.00 27,920.14	0.80% 66,112.52	Aaa / AA+ NR	1.52 1.49

Account #70006



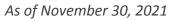
CUSIP	Security Description	Par Value/Units	Purchase Date Book Yield	Cost Value Book Value	Mkt Price Mkt YTM	Market Value Accrued Int.	% of Port. Gain/Loss	Moody/S&P Fitch	Maturity Duration
AGENCY									
3133EKSN7	FFCB Note 1.77% Due 6/26/2023	2,500,000.00	06/21/2019 1.89%	2,488,375.00 2,495,448.67	102.01 0.48%	2,550,310.00 19,052.08	0.72% 54,861.33	Aaa / AA+ AAA	1.57 1.54
3137EAES4	FHLMC Note 0.25% Due 6/26/2023	3,300,000.00	06/24/2020 0.35%	3,290,364.00 3,294,966.40	99.71 0.44%	3,290,274.90 3,552.08	0.92% (4,691.50)	Aaa / AA+ AAA	1.57 1.57
3135G05G4	FNMA Note 0.25% Due 7/10/2023	3,475,000.00	07/08/2020 0.32%	3,467,528.75 3,471,001.69	99.72 0.42%	3,465,391.63 3,402.60	0.97% (5,610.06)	Aaa / AA+ AAA	1.61 1.60
3133EKZK5	FFCB Note 1.6% Due 8/14/2023	3,000,000.00	08/09/2019 1.63%	2,996,040.00 2,998,316.80	101.85 0.51%	3,055,497.00 14,266.67	0.86% 57,180.20	Aaa / AA+ AAA	1.70 1.68
3133EL3V4	FFCB Note 0.2% Due 8/14/2023	4,000,000.00	08/12/2020 0.27%	3,991,640.00 3,995,258.85	99.48 0.51%	3,979,168.00 2,377.78	1.11% (16,090.85)	Aaa / AA+ AAA	1.70 1.70
3137EAEV7	FHLMC Note 0.25% Due 8/24/2023	4,825,000.00	Various 0.29%	4,818,968.50 4,821,518.43	99.56 0.51%	4,803,591.48 3,250.17	1.35% (17,926.95)	Aaa / AA+ AAA	1.73 1.73
3133EL6J8	FFCB Note 0.22% Due 9/8/2023	4,000,000.00	09/14/2020 0.26%	3,995,648.00 3,997,416.00	99.46 0.53%	3,978,400.00 2,028.89	1.11% (19,016.00)	Aaa / AA+ AAA	1.77 1.76
3137EAEW5	FHLMC Note 0.25% Due 9/8/2023	4,045,000.00	Various 0.25%	4,045,461.15 4,045,286.85	99.58 0.49%	4,028,006.96 2,331.49	1.13% (17,279.89)	Aaa / AA+ AAA	1.77 1.76
3133EMBS0	FFCB Note 0.2% Due 10/2/2023	4,000,000.00	09/28/2020 0.24%	3,995,240.00 3,997,087.49	99.45 0.50%	3,977,956.00 1,311.11	1.11% (19,131.49)	Aaa / AA+ AAA	1.84 1.83
3137EAEY1	FHLMC Note 0.125% Due 10/16/2023	3,900,000.00	10/14/2020 0.25%	3,885,453.00 3,890,913.11	99.26 0.52%	3,871,104.90 609.38	1.08% (19,808.21)	Aaa / AA+ AAA	1.88 1.87
3137EAEZ8	FHLMC Note 0.25% Due 11/6/2023	4,385,000.00	11/03/2020 0.28%	4,381,053.50 4,382,461.42	99.46 0.53%	4,361,513.94 761.28	1.22% (20,947.48)	Aaa / AA+ AAA	1.93 1.92
3135G06H1	FNMA Note 0.25% Due 11/27/2023	5,000,000.00	12/16/2020 0.22%	5,004,400.00 5,002,971.53	99.38 0.57%	4,968,835.00 138.89	1.39% (34,136.53)	Aaa / AA+ AAA	1.99 1.98
3133EMHR6	FFCB Note 0.25% Due 11/27/2023	5,000,000.00	12/16/2020 0.21%	5,005,900.00 5,003,984.56	99.38 0.56%	4,969,060.00 138.89	1.39% (34,924.56)	Aaa / AA+ AAA	1.99 1.98
3137EAFA2	FHLMC Note 0.25% Due 12/4/2023	2,900,000.00	12/02/2020 0.28%	2,897,129.00 2,898,078.13	99.34 0.58%	2,880,883.20 3,564.58	0.81% (17,194.93)	Aaa / AA+ AAA	2.01 2.00
3133EMRZ7	FFCB Note 0.25% Due 2/26/2024	1,845,000.00	02/22/2021 0.26%	1,844,335.80 1,844,504.43	99.26 0.58%	1,831,396.82 1,217.19	0.51% (13,107.61)	Aaa / AA+ AAA	2.24 2.23
Total Agency		103,530,000.00	0.96%	103,349,514.17 103,484,340.30	0.41%	103,871,699.51 266,666.35	29.14% 387,359.21	Aaa / AA+ AAA	1.46 1.45

Account #70006



CUSIP	Security Description	Par Value/Units	Purchase Date Book Yield	Cost Value Book Value	Mkt Price Mkt YTM	Market Value Accrued Int.	% of Port. Gain/Loss	Moody/S&P Fitch	Maturity Duration
CASH									
90CHECK\$1	Checking Deposit Bank Account	30,547,727.06	Various 0.00%	30,547,727.06 30,547,727.06	1.00 0.00%	30,547,727.06 0.00	8.55% 0.00	NR / NR NR	0.00 0.00
90CASH\$00	Cash Custodial Cash Account	1,616,804.62	Various 0.00%	1,616,804.62 1,616,804.62	1.00 0.00%	1,616,804.62 0.00	0.45% 0.00	NR / NR NR	0.00 0.00
Total Cash		32,164,531.68	N/A	32,164,531.68 32,164,531.68	0.00%	32,164,531.68 0.00	9.00% 0.00	NR / NR NR	0.00 0.00
COMMERCIAL	PADER								
89233HAM6	Toyota Motor Credit Discount CP 0.22% Due 1/21/2022	2,000,000.00	04/26/2021 0.22%	1,996,700.00 1,999,376.67	99.97 0.22%	1,999,376.67 0.00	0.56% 0.00	P-1/A-1+ F-1	0.14 0.14
Total Commer	cial Paper	2,000,000.00	0.22%	1,996,700.00 1,999,376.67	0.22%	1,999,376.67 0.00	0.56% 0.00	Aaa / AAA AA	0.14 0.14
CORPORATE									
91159HHP8	US Bancorp Callable Note Cont 12/23/2021 2.625% Due 1/24/2022	890,000.00	01/19/2017 2.66%	888,469.20 889,954.73	100.14 0.48%	891,219.30 8,241.77	0.25% 1,264.57	A2 / A+ A+	0.15 0.06
91159HHC7	US Bancorp Callable Note Cont 2/15/2022 3% Due 3/15/2022	1,000,000.00	04/12/2018 3.05%	997,970.00 999,852.26	100.55 0.35%	1,005,517.00 6,333.33	0.28% 5,664.74	A2 / A+ A+	0.29 0.21
911312BC9	UPS Callable Note Cont 4/16/2022 2.35% Due 5/16/2022	1,240,000.00	04/10/2018 2.99%	1,209,632.40 1,236,628.08	100.76 0.33%	1,249,452.52 1,214.17	0.35% 12,824.44	A2 / A- NR	0.46 0.38
69371RQ33	Paccar Financial Corp Note 2% Due 9/26/2022	1,000,000.00	09/23/2019 2.04%	998,780.00 999,667.17	101.20 0.53%	1,012,035.00 3,611.11	0.28% 12,367.83	A1 / A+ NR	0.82 0.82
89236TEL5	Toyota Motor Credit Corp Note 2.7% Due 1/11/2023	1,500,000.00	05/20/2019 2.66%	1,501,890.00 1,500,576.95	102.28 0.65%	1,534,125.00 15,750.00	0.43% 33,548.05	A1 / A+ A+	1.12 1.09
69371RQ41	Paccar Financial Corp Note 1.9% Due 2/7/2023	1,000,000.00	10/31/2019 1.90%	999,950.00 999,981.78	101.49 0.63%	1,014,938.00 6,016.67	0.29% 14,956.22	A1 / A+ NR	1.19 1.17
89236TJD8	Toyota Motor Credit Corp Note 0.4% Due 4/6/2023	700,000.00	04/06/2021 0.44%	699,433.00 699,617.06	99.79 0.56%	698,529.30 427.78	0.20% (1,087.76)	A1 / A+ A+	1.35 1.34
931142DH3	Wal-Mart Stores Callable Note Cont 1/11/2023 2.55% Due 4/11/2023	1,500,000.00	05/01/2019 2.62%	1,495,965.00 1,498,609.20	102.21 0.56%	1,533,135.00 5,312.50	0.43% 34,525.80	Aa2 / AA AA	1.36 1.10

Account #70006





CUSIP	Security Description	Par Value/Units	Purchase Date Book Yield	Cost Value Book Value	Mkt Price Mkt YTM	Market Value Accrued Int.	% of Port. Gain/Loss	Moody/S&P Fitch	Maturity Duration
CORPORATE									
037833AK6	Apple Inc Note 2.4% Due 5/3/2023	1,000,000.00	05/20/2019 2.65%	990,790.00 996,691.55	102.44 0.67%	1,024,446.00 1,866.67	0.29% 27,754.45	Aa1 / AA+ NR	1.42 1.40
037833DV9	Apple Inc Note 0.75% Due 5/11/2023	1,000,000.00	06/26/2020 0.46%	1,008,300.00 1,004,177.80	100.28 0.56%	1,002,778.00 416.67	0.28% (1,399.80)	Aa1 / AA+ NR	1.44 1.44
24422EVN6	John Deere Capital Corp Note 0.45% Due 1/17/2024	1,960,000.00	03/01/2021 0.47%	1,958,608.40 1,958,969.23	99.15 0.85%	1,943,308.64 3,283.00	0.54% (15,660.59)	A2 / A A	2.13 2.11
69371RR24	Paccar Financial Corp Note 0.35% Due 2/2/2024	540,000.00	01/28/2021 0.39%	539,373.60 539,546.36	98.68 0.97%	532,850.40 624.75	0.15% (6,695.96)	A1 / A+ NR	2.18 2.15
89114QCQ9	Toronto Dominion Bank Note 0.55% Due 3/4/2024	2,000,000.00	04/20/2021 0.58%	1,998,520.00 1,998,835.22	99.22 0.90%	1,984,490.00 2,658.33	0.56% (14,345.22)	A1 / A AA-	2.26 2.24
808513BN4	Charles Schwab Corp Callable Note Cont 2/18/2024 0.75% Due 3/18/2024	2,300,000.00	Various 0.71%	2,302,710.00 2,302,062.56	99.61 0.93%	2,290,997.80 3,497.91	0.64% (11,064.76)	A2 / A A	2.30 2.19
24422EVQ9	John Deere Capital Corp Note 0.45% Due 6/7/2024	1,860,000.00	06/07/2021 0.49%	1,857,675.00 1,858,045.13	98.81 0.93%	1,837,800.90 3,975.75	0.52% (20,244.23)	A2 / A A	2.52 2.49
46647PBY1	JP Morgan Chase & Co Callable Note Cont 2/16/2024 0.563% Due 2/16/2025	2,575,000.00	Various 0.61%	2,568,630.00 2,569,647.56	98.96 1.04%	2,548,117.00 4,228.36	0.71% (21,530.56)	A2 / A- AA-	3.22 2.19
Total Corporat	e	22,065,000.00	1.40%	22,016,696.60 22,052,862.64	0.74%	22,103,739.86 67,458.77	6.20% 50,877.22	A1 / A+ A+	1.74 1.57
LAIF									
90LAIF\$00	Local Agency Investment Fund State Pool	75,000,000.00	Various 0.21%	75,000,000.00 75,000,000.00	1.00 0.21%	75,000,000.00 20,349.81	20.99% 0.00	NR / NR NR	0.00 0.00
Total LAIF		75,000,000.00	0.21%	75,000,000.00 75,000,000.00	0.21%	75,000,000.00 20,349.81	20.99% 0.00	NR / NR NR	0.00 0.00
LOCAL GOV IN	/ESTMENT POOL								
90CAMP\$00	California Asset Mgmt Program CAMP	8,000,000.00	Various 0.05%	8,000,000.00 8,000,000.00	1.00 0.05%	8,000,000.00 0.00	2.24% 0.00	NR / AAA NR	0.00 0.00
Total Local Gov	Investment Pool	8,000,000.00	0.05%	8,000,000.00 8,000,000.00	0.05%	8,000,000.00 0.00	2.24% 0.00	NR / AAA NR	0.00 0.00

Mendocino County Consolidated

Holdings Report

Account #70006



CUSIP	Security Description	Par Value/Units	Purchase Date Book Yield	Cost Value Book Value	Mkt Price Mkt YTM	Market Value Accrued Int.	% of Port. Gain/Loss	Moody/S&P Fitch	Maturity Duration
MONEY MARK	ET FUND								
261908107	Dreyfus Trsy/Agcy Cash Management 521	649,010.81	Various 0.02%	649,010.81 649,010.81	1.00 0.02%	649,010.81 0.00	0.18% 0.00	Aaa / AAA NR	0.00 0.00
Total Money N	/larket Fund	649,010.81	0.02%	649,010.81 649,010.81	0.02%	649,010.81 0.00	0.18% 0.00	Aaa / AAA NR	0.00 0.00
NEGOTIABLE C	٦.								
89114W7M1	Toronto Dominion Yankee CD 0.24% Due 4/28/2022	1,750,000.00	04/29/2021 0.24%	1,749,999.94 1,749,999.98	100.00 0.23%	1,750,068.25 2,531.67	0.49% 68.27	P-1/A-1 F-1+	0.41 0.41
Total Negotiab	ole CD	1,750,000.00	0.24%	1,749,999.94 1,749,999.98	0.23%	1,750,068.25 2,531.67	0.49% 68.27	Aaa / AA AAA	0.41 0.41
SUPRANATION	IAL								
459058DY6	Intl. Bank Recon & Development Note 1.625% Due 2/10/2022	1,741,000.00	06/09/2020 0.30%	1,779,284.59 1,745,463.39	100.27 0.24%	1,745,686.77 8,723.14	0.49% 223.38	Aaa / AAA AAA	0.20 0.19
4581X0CN6	Inter-American Dev Bank Note 1.75% Due 4/14/2022	1,500,000.00	04/24/2018 2.92%	1,434,810.00 1,493,971.39	100.59 0.17%	1,508,790.00 3,427.08	0.42% 14,818.61	Aaa / AAA AAA	0.37 0.37
4581X0CZ9	Inter-American Dev Bank Note 1.75% Due 9/14/2022	2,000,000.00	05/04/2018 2.93%	1,904,540.00 1,982,769.17	101.18 0.26%	2,023,512.00 7,486.11	0.57% 40,742.83	Aaa / AAA AAA	0.79 0.78
459058JV6	Intl. Bank Recon & Development Note 0.125% Due 4/20/2023	3,310,000.00	04/13/2021 0.23%	3,303,148.30 3,305,260.13	99.64 0.39%	3,298,031.04 471.22	0.92% (7,229.09)	Aaa / AAA AAA	1.39 1.39
4581X0DM7	Inter-American Dev Bank Note 0.5% Due 5/24/2023	2,500,000.00	04/23/2021 0.21%	2,515,200.00 2,510,822.72	100.06 0.46%	2,501,400.00 243.06	0.70% (9,422.72)	Aaa / AAA NR	1.48 1.48
459058JM6	Intl. Bank Recon & Development Note 0.25% Due 11/24/2023	1,090,000.00	11/17/2020 0.32%	1,087,656.50 1,088,452.65	99.41 0.55%	1,083,522.13 52.99	0.30% (4,930.52)	Aaa / AAA AAA	1.98 1.97
Total Supranat	tional	12,141,000.00	1.01%	12,024,639.39 12,126,739.45	0.35%	12,160,941.94 20,403.60	3.41% 34,202.49	Aaa / AAA AAA	1.06 1.06

Account #70006



CUSIP	Security Description	Par Value/Units	Purchase Date Book Yield	Cost Value Book Value	Mkt Price Mkt YTM	Market Value Accrued Int.	% of Port. Gain/Loss	Moody/S&P Fitch	Maturity Duration
TIME DEPOSIT									
90MEND\$13	Savings Bank of Mendocino Coun Time Deposit 0.5% Due 3/3/2022	250,000.00	03/03/2021 0.50%	250,000.00 250,000.00	100.00 0.50%	250,000.00 304.79	0.07% 0.00	NR / NR NR	0.25 0.25
99MEND\$14	Community First Credit Union Time Deposit 0.55% Due 3/20/2022	250,000.00	03/20/2021 0.55%	250,000.00 250,000.00	100.00 0.55%	250,000.00 271.23	0.07% 0.00	NR / NR NR	0.30 0.30
Total Time Dep	posit	500,000.00	0.53%	500,000.00 500,000.00	0.52%	500,000.00 576.02	0.14% 0.00	NR / NR NR	0.28 0.28
US TREASURY									
9128282P4	US Treasury Note 1.875% Due 7/31/2022	3,000,000.00	12/28/2018 2.53%	2,932,851.56 2,987,576.51	101.16 0.14%	3,034,806.00 18,800.95	0.85% 47,229.49	Aaa / AA+ AAA	0.67 0.66
912828YA2	US Treasury Note 1.5% Due 8/15/2022	3,000,000.00	12/17/2019 1.65%	2,988,398.44 2,996,929.35	100.94 0.17%	3,028,242.00 13,206.52	0.85% 31,312.65	Aaa / AA+ AAA	0.71 0.70
912828L24	US Treasury Note 1.875% Due 8/31/2022	3,000,000.00	10/15/2019 1.60%	3,022,968.75 3,005,971.88	101.29 0.15%	3,038,673.00 14,295.58	0.85% 32,701.12	Aaa / AA+ AAA	0.75 0.74
91282CAR2	US Treasury Note 0.125% Due 10/31/2022	4,000,000.00	10/29/2020 0.15%	3,997,968.75 3,999,068.08	99.92 0.21%	3,996,720.00 428.18	1.12%	Aaa / AA+ AAA	0.92 0.92
912828M80	US Treasury Note 2% Due 11/30/2022	2,300,000.00	04/17/2019 2.38%	2,270,082.03 2,291,762.37	101.75 0.25%	2,340,250.00 126.37	0.65%	Aaa / AA+ AAA	1.00 0.99
912828R28	US Treasury Note 1.625% Due 4/30/2023	2,000,000.00	12/04/2019 1.60%	2,001,796.88 2,000,745.08	101.80 0.35%	2,036,016.00 2,783.15	0.57% 35,270.92	Aaa / AA+ AAA	1.41 1.40
912828R69	US Treasury Note 1.625% Due 5/31/2023	2,500,000.00	04/11/2019 2.30%	2,433,593.75 2,475,940.40	101.86 0.38%	2,546,387.50 111.61	0.71% 70,447.10	Aaa / AA+ AAA	1.50 1.49
912828592	US Treasury Note 1.25% Due 7/31/2023	3,000,000.00	11/27/2019 1.62%	2,960,507.81 2,982,110.63	101.38 0.42%	3,041,484.00 12,533.97	0.85% 59,373.37	Aaa / AA+ AAA	1.67 1.65
912828T26	US Treasury Note 1.375% Due 9/30/2023	3,000,000.00	12/19/2019 1.71%	2,963,554.69 2,982,358.36	101.65 0.47%	3,049,569.00 7,026.10	0.86% 67,210.64	Aaa / AA+ AAA	1.83 1.81
912828T91	US Treasury Note 1.625% Due 10/31/2023	3,500,000.00	Various 0.86%	3,589,628.91 3,550,394.68	102.14 0.50%	3,574,784.50 4,870.51	1.00% 24,389.82	Aaa / AA+ AAA	1.92 1.89
91282CAW1	US Treasury Note 0.25% Due 11/15/2023	5,000,000.00	04/26/2021 0.25%	4,999,414.06 4,999,551.11	99.48 0.52%	4,973,830.00 552.49	1.39% (25,721.11)	Aaa / AA+ AAA	1.96 1.95

Account #70006



CUSIP	Security Description	Par Value/Units	Purchase Date Book Yield	Cost Value Book Value	Mkt Price Mkt YTM	Market Value Accrued Int.	% of Port. Gain/Loss	Moody/S&P Fitch	Maturity Duration
US TREASURY									
91282CBA8	US Treasury Note 0.125% Due 12/15/2023	4,000,000.00	12/17/2020 0.19%	3,992,343.75 3,994,783.65	99.14 0.55%	3,965,468.00 2,308.74	1.11% (29,315.65)	Aaa / AA+ AAA	2.04 2.03
91282CBE0	US Treasury Note 0.125% Due 1/15/2024	4,000,000.00	01/12/2021 0.24%	3,985,781.25 3,989,936.50	99.03 0.58%	3,961,248.00 1,888.59	1.11% (28,688.50)	Aaa / AA+ AAA	2.13 2.12
91282CBM2	US Treasury Note 0.125% Due 2/15/2024	4,000,000.00	Various 0.26%	3,984,375.01 3,988,373.66	98.96 0.60%	3,958,592.00 1,467.40	1.11% (29,781.66)	Aaa / AA+ AAA	2.21 2.20
91282CBR1	US Treasury Note 0.25% Due 3/15/2024	4,000,000.00	03/24/2021 0.30%	3,994,062.50 3,995,434.80	99.14 0.63%	3,965,468.00 2,127.07	1.11% (29,966.80)	Aaa / AA+ AAA	2.29 2.28
91282CBV2	US Treasury Note 0.375% Due 4/15/2024	5,000,000.00	04/14/2021 0.36%	5,001,757.81 5,001,388.93	99.32 0.66%	4,966,015.00 2,421.02	1.39% (35,373.93)	Aaa / AA+ AAA	2.38 2.36
91282CCC3	US Treasury Note 0.25% Due 5/15/2024	1,750,000.00	05/27/2021 0.31%	1,747,128.91 1,747,624.66	98.94 0.69%	1,731,406.25 193.37	0.48% (16,218.41)	Aaa / AA+ AAA	2.46 2.44
91282CCG4	US Treasury Note 0.25% Due 6/15/2024	2,500,000.00	06/10/2021 0.33%	2,494,238.28 2,495,126.72	98.84 0.71%	2,470,897.50 2,885.93	0.69% (24,229.22)	Aaa / AA+ AAA	2.54 2.52
91282CCL3	US Treasury Note 0.375% Due 7/15/2024	4,000,000.00	08/05/2021 0.37%	4,001,093.75 4,000,974.60	99.09 0.72%	3,963,752.00 5,665.76	1.11% (37,222.60)	Aaa / AA+ AAA	2.62 2.60
91282CCT6	US Treasury Note 0.375% Due 8/15/2024	4,000,000.00	09/24/2021 0.52%	3,983,750.00 3,984,753.09	99.03 0.74%	3,961,092.00 4,402.17	1.11% (23,661.09)	Aaa / AA+ AAA	2.71 2.69
91282CCX7	US Treasury Note 0.375% Due 9/15/2024	3,300,000.00	09/24/2021 0.54%	3,283,886.72 3,284,852.92	98.92 0.77%	3,264,422.70 2,632.25	0.91% (20,430.22)	Aaa / AA+ AAA	2.79 2.77
91282CDB4	US Treasury Note 0.625% Due 10/15/2024	4,000,000.00	10/14/2021 0.63%	3,999,687.50 3,999,700.90	99.55 0.78%	3,981,876.00 3,228.02	1.12% (17,824.90)	Aaa / AA+ AAA	2.88 2.84
91282CDH1	US Treasury Note 0.75% Due 11/15/2024	3,500,000.00	11/22/2021 0.90%	3,484,140.63 3,484,242.76	99.83 0.81%	3,493,983.50 1,160.22	0.98% 9,740.74	Aaa / AA+ AAA	2.96 2.92
912828ZF0	US Treasury Note 0.5% Due 3/31/2025	5,000,000.00	04/05/2021 0.67%	4,966,601.56 4,972,087.63	98.66 0.91%	4,933,010.00 4,258.24	1.38% (39,077.63)	Aaa / AA+ AAA	3.33 3.29
912828ZL7	US Treasury Note 0.375% Due 4/30/2025	4,000,000.00	01/13/2021 0.39%	3,996,875.00 3,997,515.16	98.12 0.93%	3,924,844.00 1,284.53	1.10% (72,671.16)	Aaa / AA+ AAA	3.42 3.38
912828ZT0	US Treasury Note 0.25% Due 5/31/2025	4,500,000.00	07/16/2021 0.61%	4,437,597.66 4,443,523.89	97.57 0.96%	4,390,663.50 30.91	1.23% (52,860.39)	Aaa / AA+ AAA	3.50 3.47

Account #70006



Security Description	Par Value/Units	Purchase Date Book Yield	Cost Value Book Value	Mkt Price Mkt YTM	Market Value Accrued Int.	% of Port. Gain/Loss	Moody/S&P Fitch	Maturity Duration
US Treasury Note	3,000,000.00	09/29/2021	2,945,390.63	97.48	2,924,415.00	0.82%	Aaa / AA+	3.58
0.25% Due 6/30/2025		0.74%	2,947,863.81	0.97%	3,138.59	(23,448.81)	AAA	3.55
US Treasury Note	4,250,000.00	10/06/2021	4,169,482.42	97.35	4,137,443.00	1.16%	Aaa / AA+	3.67
0.25% Due 7/31/2025		0.75%	4,172,661.51	0.99%	3,551.29	(35,218.51)	AAA	3.63
			98,628,959.01		98,655,358.45	27.64%	Aaa / AA+	2.29
ury	99,100,000.00	0.79%	98,773,253.64	0.62%	117,379.53	(117,895.19)	AAA	2.27
			356,080,051.60		356,854,727.17	100.00%	Aaa / AA+	1.21
DLIO	356,899,542.49	0.66%	356,500,115.17	0.39%	495,365.75	354,612.00	AAA	1.19
T VALUE PLUS ACCRUED					357,350,092.92			
	US Treasury Note 0.25% Due 6/30/2025 US Treasury Note 0.25% Due 7/31/2025	US Treasury Note 3,000,000.00 0.25% Due 6/30/2025 US Treasury Note 4,250,000.00 0.25% Due 7/31/2025 ury 99,100,000.00 BLIO 356,899,542.49	Security Description Par Value/Units Book Yield US Treasury Note 3,000,000.00 09/29/2021 0.25% Due 6/30/2025 0.74% US Treasury Note 4,250,000.00 10/06/2021 0.25% Due 7/31/2025 0.75% ury 99,100,000.00 0.79%	Security Description Par Value/Units Book Yield Book Value US Treasury Note 3,000,000.00 09/29/2021 2,945,390.63 0.25% Due 6/30/2025 0.74% 2,947,863.81 US Treasury Note 4,250,000.00 10/06/2021 4,169,482.42 0.25% Due 7/31/2025 0.75% 4,172,661.51 ary 99,100,000.00 0.79% 98,628,959.01 98,628,959.01 356,080,051.60 356,500,115.17	Security Description Par Value/Units Book Yield Book Value Mkt YTM US Treasury Note 3,000,000.00 09/29/2021 2,945,390.63 97.48 0.25% Due 6/30/2025 0.74% 2,947,863.81 0.97% US Treasury Note 4,250,000.00 10/06/2021 4,169,482.42 97.35 0.25% Due 7/31/2025 4,250,000.00 10/06/2021 4,172,661.51 0.99% ary 99,100,000.00 0.79% 98,628,959.01 0.62% ULO 356,899,542.49 0.66% 356,500,115.17 0.39%	Security Description Par Value/Units Book Yield Book Value Mkt YTM Accrued Int. US Treasury Note 3,000,000.00 09/29/2021 2,945,390.63 97.48 2,924,415.00 0.25% Due 6/30/2025 0.74% 2,947,863.81 0.97% 3,138.59 US Treasury Note 4,250,000.00 10/06/2021 4,169,482.42 97.35 4,137,443.00 0.25% Due 7/31/2025 0.75% 4,172,661.51 0.99% 3,551.29 Jary 99,100,000.00 0.79% 98,628,959.01 98,655,358.45 Jary 99,100,000.00 0.79% 98,773,253.64 0.62% 117,379.53 JLO 356,899,542.49 0.66% 356,500,115.17 0.39% 495,365.75	Security Description Par Value/Units Book Yield Book Value Mkt YTM Accrued Int. Gain/Loss US Treasury Note 3,000,000.00 09/29/2021 2,945,390.63 97.48 2,924,415.00 0.82% 0.25% Due 6/30/2025 0.74% 2,947,863.81 0.97% 3,138.59 (23,448.81) US Treasury Note 4,250,000.00 10/06/2021 4,169,482.42 97.35 4,137,443.00 1.16% 0.25% Due 7/31/2025 0.75% 4,172,661.51 0.99% 3,551.29 (35,218.51) arry 99,100,000.00 0.79% 98,628,959.01 98,655,358.45 27.64% bullo 356,899,542.49 0.666% 356,080,051.60 356,854,727.17 100.00%	Security Description Par Value/Units Book Yield Book Value Mkt YTM Accrued Int. Gain/Loss Fitch US Treasury Note 0.25% Due 6/30/2025 3,000,000.00 09/29/2021 2,945,390.63 97.48 2,924,415.00 0.82% Aaa / AA+ 0.25% Due 6/30/2025 0.74% 2,947,863.81 0.97% 3,138.59 (23,448.81) AAA US Treasury Note 0.25% Due 7/31/2025 4,250,000.00 10/06/2021 4,169,482.42 97.35 4,137,443.00 1.16% Aaa / AA+ 0.25% Due 7/31/2025 99,100,000.00 0.79% 98,628,959.01 998,655,358.45 27.64% Aaa / AA+ ury 99,100,000.00 0.79% 98,773,253.64 0.62% 117,379.53 (117,895.19) AAA US 356,899,542.49 0.66% 356,00,115.17 0.39% 356,854,727.17 100.00% Aaa / AA+